Injuries are a leading cause of death and disability for all age groups and took 2.3 million lives in 2016 in WPRO and SEARO, accounting for 8.6% of all deaths in these regions. Injuries can result from traffic collisions, drowning, poisoning, falls or burns, and violence from assault, self-inflicted or acts or war. The magnitude of the problem varies considerably across countries and territories by cause, age, sex, and income group. However, injury deaths, both intentional and unintentional, are largely preventable events.

Mortality from injuries was highest in India, Myanmar, Cambodia and Thailand with greater than 70 deaths per 100 000 populations, while the rate was lowest in Hong Kong, China; and Singapore with 15 deaths per 100 000 population in 2016 (Figure 3.19). Lower-middle and low income Asia-Pacific countries and territories had twice the injury mortality rate than OECD countries (64 versus 31 deaths per 100 000 population).

Injury deaths have declined in all Asia-Pacific countries and territories between 2000 and 2016. A large decrease in injury deaths observed in Sri Lanka was due to the end of armed conflict in 2009.

Deaths due to road traffic crashes represent 37.7% and 30.1% of all injuries deaths in upper-middle and lower-middle and low income Asia-Pacific countries and territories respectively in 2016. However, this figure should be considered in the context of a corresponding global increase in the number of registered vehicles, suggesting that interventions to improve global road safety have mitigated the expected rise in the number of deaths (WHO, 2018[20]). With the support of Bloomberg Philanthropies, the WHO, the Global Road Safety Partnership and Johns Hopkins University have been implementing the Bloomberg Philanthropies Global Road Safety Programme (BP-GRSP) in ten countries and territories with high burden of fatal road traffic injuries, including China, Cambodia, India, and Viet Nam. Commencing in 2010, this five-year programme focuses on saving lives and preventing injuries by scaling up enhanced enforcement of major risk factors like motorcycle helmet wearing, speed, alcohol or seatbelts, pertinent to each country (Peden, 2010[21]). On 11 May 2011, the first ever Decade of Action for Road Safety 2011-20 was launched with great enthusiasm and optimism across the world. Mandated by the United Nations General Assembly, the Decade is a historic opportunity for countries and territories to stop and reverse the trend which - without action - would lead to the loss of around 1.9 million lives on the roads each year by 2020 (http:// www.who.int/roadsafety/decade_of_action/en/). This policy message was strengthen by SDG 3.6, which targets halving the

number of global deaths and injuries from road traffic accidents by 2020.

The main causes of injury deaths are different across countries and territories in the region (Figure 3.20). In China, Solomon Islands, Thailand and Malaysia, 39% or more of all injury deaths were due to road traffic crashes, while in the Republic of Korea mortality rates for road traffic injuries are one of the highest in high-income countries and territories at 19.9% of all injury deaths. In the Republic of Korea, Singapore and Japan, self-inflicted injuries were the leading cause of injury mortality, accounting for over 50% of all injury deaths. Over 90% of people who had attempted or committed suicide were diagnosed with psychiatric disorders such as severe depression, bipolar disorder and schizophrenia (Turecki and Brent, 2016[22]), but mental disorders are still under-treated or ineffectively treated (Hewlett and Moran, 2014[23]). Interpersonal violence is the main cause of injury deaths for men in the Philippines.

Age-specific mortality was consistently higher in middle and low-income countries and territories across all age groups, and significant higher for children up to the age of 15 (Figure 3.21). Drowning is the leading cause of unintentional injury-related deaths among those aged 5-14 in the region (WHO, 2104[24]). Drowning is a largely preventable cause of death that is strongly associated with poverty. Population most at risk are those living in low-income countries and territories of densely populated communities with high exposure to open water.

Definition and comparability

See indicator "Mortality from all causes" in Chapter 3 for definition, source and methodology underlying mortality rates.

Injury deaths where the intent is not determined are distributed proportionately to all causes below the group level for injuries.

Estimates for road injury deaths drew on death registration data, reported road traffic deaths from official road traffic surveillance systems and revised regression model for countries and territories without usable death registration data (WHO, 2018[20]).

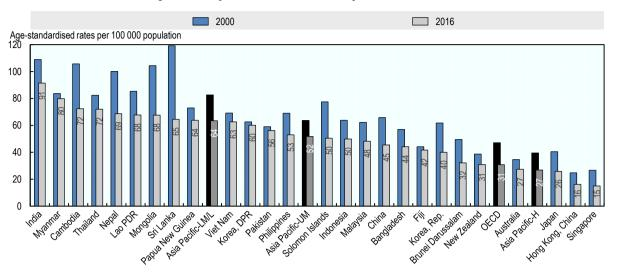


Figure 3.19. Injuries, estimated mortality rates, 2000 and 2016

Source: WHO Global Burden of Disease, 2018; Department of Health, Hong Kong, China, 2017.

StatLink and https://stat.link/pa30d2

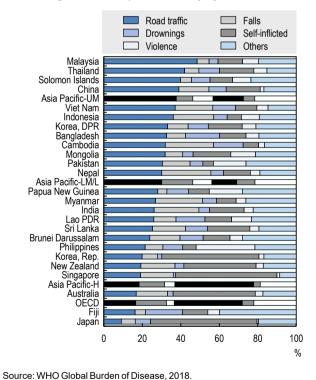
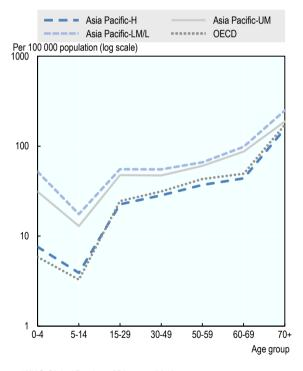


Figure 3.20. Proportions of injury deaths, 2016

StatLink 🏣 https://stat.link/y5twsq

Figure 3.21. Injuries, age-specific mortality rates, 2016



Source: WHO Global Burden of Disease, 2018. *StatLink msP* https://stat.link/b14dve



From: Health at a Glance: Asia/Pacific 2020 Measuring Progress Towards Universal Health Coverage

Access the complete publication at: https://doi.org/10.1787/26b007cd-en

Please cite this chapter as:

OECD/World Health Organization (2020), "Mortality from injuries", in *Health at a Glance: Asia/Pacific 2020: Measuring Progress Towards Universal Health Coverage*, OECD Publishing, Paris.

DOI: https://doi.org/10.1787/07d792fa-en

This work is published under the responsibility of the Secretary-General of the OECD. The opinions expressed and arguments employed herein do not necessarily reflect the official views of OECD member countries.

This document, as well as any data and map included herein, are without prejudice to the status of or sovereignty over any territory, to the delimitation of international frontiers and boundaries and to the name of any territory, city or area. Extracts from publications may be subject to additional disclaimers, which are set out in the complete version of the publication, available at the link provided.

The use of this work, whether digital or print, is governed by the Terms and Conditions to be found at <u>http://www.oecd.org/termsandconditions</u>.

