OECD DEVELOPMENT CENTRE

Working Paper No. 289

SOUTH AMERICA FOR THE CHINESE? A TRADE-BASED ANALYSIS

by

Eliana Cardoso and Márcio Holland

Research area: Perspectives on Global Development







ENTRI DI DIVILO

April 2010

South America for the Chinese: A Trade-Based Analysis DEV/DOC(2010)6

DEVELOPMENT CENTRE WORKING PAPERS

This series of working papers is intended to disseminate the Development Centre's research findings rapidly among specialists in the field concerned. These papers are generally available in the original English or French, with a summary in the other language.

Comments on this paper would be welcome and should be sent to the OECD Development Centre, 2, rue André Pascal, 75775 PARIS CEDEX 16, France; or to <u>dev.contact@oecd.org</u>. Documents may be downloaded from: <u>http://www.oecd.org/dev/wp</u> or obtained via e-mail (dev.contact@oecd.org).



THE OPINIONS EXPRESSED AND ARGUMENTS EMPLOYED IN THIS DOCUMENT ARE THE SOLE RESPONSIBILITY OF THE AUTHORS AND DO NOT NECESSARILY REFLECT THOSE OF THE **OECD** OR OF THE GOVERNMENTS OF ITS MEMBER COUNTRIES

©OECD (2010)

Applications for permission to reproduce or translate all or part of this document should be sent to <u>rights@oecd.org</u>.

CENTRE DE DÉVELOPPEMENT DOCUMENTS DE TRAVAIL

Cette série de documents de travail a pour but de diffuser rapidement auprès des spécialistes dans les domaines concernés les résultats des travaux de recherche du Centre de développement. Ces documents ne sont disponibles que dans leur langue originale, anglais ou français ; un résumé du document est rédigé dans l'autre langue.

Tout commentaire relatif à ce document peut être adressé au Centre de développement de l'OCDE, 2, rue André Pascal, 75775 PARIS CEDEX 16, France; ou à <u>dev.contact@oecd.org</u>. Les documents peuvent être téléchargés à partir de: <u>http://www.oecd.org/dev/wp</u> ou obtenus via le mél (dev.contact@oecd.org).



LES IDÉES EXPRIMÉES ET LES ARGUMENTS AVANCÉS DANS CE DOCUMENT SONT CEUX DES AUTEURS ET NE REFLÈTENT PAS NÉCESSAIREMENT CEUX DE L'OCDE OU DES GOUVERNEMENTS DE SES PAYS MEMBRES

©OCDE (2010)

Les demandes d'autorisation de reproduction ou de traduction de tout ou partie de ce document devront être envoyées à <u>rights@oecd.org</u>.

TABLE OF CONTENTS

PREFACE	4
RÉSUMÉ	5
ABSTRACT	6
. TEN COMMODITY-EXPORTING COUNTRIES AND THEIR TRADE FLOWS: STYLIS	
I. NATURAL RESOURCES AND ECONOMIC PERFORMANCE IN SOUTH AMERICA	21
II. SHIFTING POWER IN THE REGION	32
V. CONCLUSION	38
ANNEX	40
REFERENCES	47
OTHER TITLES IN THE SERIES/ AUTRES TITRES DANS LA SÉRIE	49

PREFACE

Over the last twenty years, economic and political power has been shifting towards emerging economies. A number of developing countries have become centres of strong growth, raising their shares of global income significantly, which has made them major players in regional and global affairs. Furthermore, flows of trade, aid and investment between emerging and developing countries have all intensified.

The *Perspectives on Global Development 2010* presents the evidence which documents these changes, what we call 'Shifting Wealth'. As the world emerges from the crisis, the report clarifies this new global reality and what it means for development. Clearly, it implies that development strategies need to be rethought in the new international environment. The PGD 2010 suggests ways in which developing countries can best take advantage of the new economic landscape and supports calls for global governance to be reformed, making it more inclusive.

The *Perspectives on Global Development* has been guided by and contributed to by eminent scholars from developing and emerging countries, our Non-Residential Fellows. In this paper, Eliana Cardoso, Chief Economist for the South Asia Region at the World Bank and Professor of Economics School at the Fundação Getúlio Vargas in São Paulo, asks some highly pertinent questions for Latin America in an era of 'Shifting Wealth': Is South America cursed by its natural resources? Does China rapid penetration of the region renew the region's comparative advantage in natural resources? Does South America's trade specialisation stand in the way of regional integration? The questions are key ones for Latin America's contemporary development strategy in the face of 'Shifting Wealth', and the answers given by Professor Cardoso are full of insight.

Mario Pezzini Director and Chief Development Economist OECD Development Centre April 2010

RÉSUMÉ

L'argument en faveur d'une malédiction des ressources naturelles s'appuie sur l'idée qu'en l'absence de défi, le progrès n'est pas possible. L'Amérique latine est-elle victime d'une malédiction liée à l'abondance de ses ressources naturelles ? La pénétration rapide de la Chine sur le marché régional relance-t-elle l'avantage comparatif de la région en matière de ressources naturelles ? La spécialisation commerciale de l'Amérique latine va-t-elle dans le sens de l'intégration régionale ? Ce papier tente de répondre à ces questions en suivant cinq étapes : (1) Il commence par une analyse des flux commerciaux pour montrer l'importance croissante de la Chine en Amérique latine. (2) Il constate que l'émergence de la Chine en tant que partenaire majeur de la région renforce la vocation établie d'exportateurs de matières premières et de ressources naturelles de ses pays. (3) Il insiste sur l'importance de cette spécificité puisque il existe un lien direct entre l'évolution du prix des matières premières et la performance économique de la région. (4) Il affirme que le recours à une politique fiscal contre-cyclique est la meilleure politique pour contrôler l'effet de cette relation de dépendance. (5) Enfin, le papier s'interroge sur la place du Brésil dans la région et sa capacité à jouer le rôle de contrepoids face à l'influence de la Chine. En revenant sur l'expérience du Mercosur, il conclut que cela semble improbable, en partie à cause du fait que tous les pays de la région possèdent les mêmes avantages comparatifs dans la production de matières premières et de produits agricoles.

ABSTRACT

The case for a natural resource curse is based on the argument that in the absence of challenges, there is no progress. Is South America cursed by its natural resources? Does China's rapid penetration of the region renew the region's comparative advantage in natural resources? Does South America's trade specialisation stand in the way of regional integration? This paper tries to answer these questions in five steps: (1) It begins with an analysis of trade flows to demonstrate China's growing importance in South America. (2) It verifies that China's emergence as an important partner to the region reinforces the long-established calling of its countries as natural resources and commodities exporters. (3) It argues that this vocation matters, because there is a link between the behaviour of the price of commodities and the region's economic performance. (4) It claims that to deal with this relationship, the best policy is the use of a counter cyclical fiscal policy. (5) Finally, the paper examines whether Brazil could serve as a counter weight to China's influence in the region. By examining the experience of Mercosur, it concludes that this seems improbable, in part because all countries of the region share the same comparative advantages in producing commodities and agricultural goods.

It was not chance, but the intrusion of the Devil into the universe of God that set the world into motion. Toynbee (1946) claims that the clue that leads the detective onto the right path for discovering the source of progress is hidden in a story told in legends from all four corners of the globe. The great myths contain two superhuman characters: Yahweh and the Serpent in the biblical Eden; the Lord and Satan in the book of Job; Artemis and Aphrodite in Euripides' Hippolytus; God and Mephistopheles in Goethe's Faust. In Goethe's book, God accepts the Devil's wager, in "Prologue in Heaven." Only then does Mephistopheles present himself to Faust. And so, the Devil's intervention allows the transition from static tranquility to dynamic progress, for, as the hero states:

"If e'er upon my couch, stretched at my ease, I'm found,

Then may my life that instant cease!"

The die is cast, but progress comes at a high price. Human protagonists in the universal domain of God and the Devil are made to suffer. The heroes are always the ones who have to carry the can, whether it is Adam and Eve, Hippolytus and Phaedra or Faust and Margaret. But the protagonist – the one who pays the price of the divine bet with his suffering – is also the one who points the way for the rest of humanity. For, as Bernard Shaw said, "The reasonable man adapts himself to the world. The unreasonable one persists in trying to adapt the world to him. Therefore, all progress depends on the unreasonable man."

With the help of myths, Toynbee proposes the hypothesis – which he then seeks to confirm by studying the origins of each of the 23 civilizations he identifies – that civilization arises as a response to the challenges posed by the environment. Necessity is the mother of invention. It is only after Adam and Eve are cast out from Paradise that their descendents dedicate themselves to inventing agriculture, metallurgy and musical instruments.

When the soil is fertile enough, life can be as easy as lying back in a hammock and simply enjoying the bounty of nature. However, when there are challenges to be met, the opportunity for progress arises. In the Odyssey, Ulysses' most dangerous foes were not aggressive opponents, such as the Cyclops. On the contrary, they were the ones who tried to seduce him with the good life: Circe and her hospitality that ended in the pigsty, the irresistible allure of the mermaids, Calypso (so much fairer than Penelope) and the Lotus eaters.

Civilization is born as a response to an extremely difficult challenge, when creative minorities find solutions that lend a new direction to the destiny of an entire society. Many of these challenges and responses are of a physical nature, such as in the case of the Sumerians. Through the use of large-scale drainage projects in the region that is today Southern Iraq, they were able to tame swamps that were until then deemed unusable, as pointed by Toynbee¹.

When a civilization responds to challenges, it grows and expands. Decline sets in when its leaders stop responding creatively to problems they need to face. The case for a natural resource

¹ A more recent reference than the English historian to the adaptation of human society to its environmental constraints is Jared Diamond (2005).

curse is based on the argument that in the absence of challenges, there is no progress. Humphreys, Sachs and Stiglitz (2007) argue that natural resources are different from other sources of wealth, because they do not need to be produced.

Is South America cursed by its natural resources? Does China rapid penetration of the region renew the region's comparative advantage in natural resources? Does South America's trade specialisation stand in the way of regional integration?

This paper tries to answer these questions in five steps:

- (1) It begins with an analysis of trade flows to demonstrate China's growing importance in South America.
- (2) It verifies that China's emergence as an important partner to the region reinforces the long-established calling of its countries as natural resources and commodities exporters.
- (3) It argues that this vocation matters, because there is a link between the behaviour of the price of commodities and the region's economic performance.
- (4) It claims that to deal with this relationship, the best policy is the use of a counter cyclical fiscal policy.
- (5) Finally, the paper examines whether Brazil could serve as a counter weight to China's influence in the region. By examining the experience of Mercosur, it concludes that this seems improbable, in part because all countries of the region share the same comparative advantages in producing commodities and agricultural goods.

After this introduction, part I presents stylised facts on trade and specialisation to therefore examine shifting influences in the region. It begins with a study of trade flows and examines trade among the ten South American countries as well as between South America and the United States, China and the European Union during the past two decades. It shows that the growing regional importance of China confirms the region's calling as an exporter of natural resources. Part II explores the links between natural resources and growth in ten countries: Argentina, Bolivia, Brazil, Chile, Colombia, Ecuador, Paraguay, Peru, Uruguay and Venezuela. Part III analyses integration and looks into regional trade agreements. Here, the focus is on Mercosur and the future of Brazil's leadership in the region. The final section collects conclusions from the previous sections and makes some policy recommendations.

I. TEN COMMODITY-EXPORTING COUNTRIES AND THEIR TRADE FLOWS: STYLISED FACTS

Although the subjects of our analysis are emerging economies within the same region, there are many structural differences among them, especially in terms of country size. On the one hand there are small economies with Gross Domestic Product (GDP) of approximately USD10 billion, such as Bolivia and Paraguay, and, on the other, Brazil with a GDP of USD800 billion, while in between there are intermediate-size economies, such as Argentina and Venezuela, with GDPs of around USD370 billion and USD159 billion, respectively².

The countries of the region are lower- to upper-middle income countries, according to the World Bank's classification. Their economic growth rates are not only low but also very volatile, as shown in the Table 1, which also summarises development indicators. All of them are similar in income inequality and weak rule of law. In a nutshell, South American countries vary in size and wealth, but have similar development indicators and low growth. At first sight, they seem to be suitable candidates to the hypothesis that weak institutions are detrimental to growth.

All of them rely on natural resources for export revenues. Figure 1 shows the share of natural resources-based products in total exports. In 2005, the share of primary goods and natural resources-intensive products in total South American exports had declined (particularly in Brazil) relative to the share observed in 1975, as shown in Figure 1. Yet, for all South American countries commodities remain the principal source of export revenues. In 2005, the share of primary goods and natural resources-intensive products in total exports still was above 80 per cent in Bolivia, Chile, Ecuador, Paraguay, Peru and Venezuela. It was higher than 60 per cent in Argentina, Colombia and Uruguay. Only in Brazil was it close to 50 per cent.

These shares increased again in 2007 (Table 7 in the Statistical Annex I). But data in Figure 1 are not strictly comparable with those in table 7 because of changes in classification. Table 7 (in Annex I) shows that, in 2007, the share of exports of primary products and natural resources-intensive manufactures in total exports of South America's countries ranged between 54 per cent in Brazil and 90 per cent in Chile, 92.5 per cent in Ecuador and 95.4 per cent in Venezuela. The share of imports of primary products and natural resources-intensive manufactures is also important. It ranges from 21 per cent in Argentina to 40 per cent in Chile and 43 per cent in Uruguay. Thus, movements in the price of commodities affect the prices of both exports and imports, although with different intensity, as discussed in part II.

² GDP figures are for 2008 in 2000 USD.

Country	Income per Capita	GDP Growth (%) ¹	Gini Coefficient²	Rule o	f Law³	Ease of Doing Business
	2007 (US\$)	1980-2008	2007-2008	1990s	2000s	2009 (Ranking)
Argentina	6,050	2.35 (6.57)	51.3	58	39	113
Bolivia	1,260	2.24 (2.82)	60.1	45	18	150
Brazil	5,910	2.63 (3.42)	57.0	49	43	125
Chile	8,350	5.09 (4.4)	54.9	87	88	40
Colombia	3,250	3.45 (2.35)	58.6	29	36	66
Ecuador	3,080	2.75 (3.07)	53.6	38	15	136
Paraguay	1,670	3.03 (3.79)	58.4	37	16	115
Peru	3,450	2.73 (6.11)	52.0	32	27	62
Uruguay	6,380	2.10 (5.81)	44.9	68	63	109
Venezuela	7,320	2.17 (6.45)	48.2	28	3	174
Memo items:						
United States	46,040	2.16 (1.91)	40.8	94	92	3
China	2,360	9.90 (2.83)	46.9	47	42	83
India	950	6.10 (2.14)	36.8	62	56	122

Table 1. Development Indicators

Selected countries, 2000 – 2009

Notes: ¹Annual average in 1980-2008 period; standard deviation in parentheses. ² Gini Coefficient for the last year available. ³ Rule of Law varies between 0 and 100, with higher score for better governance. *Sources*: WDI on line; Governance Matters Data Set; Doing Business 2009 Dataset; and 2007/2008 Human Development Report.

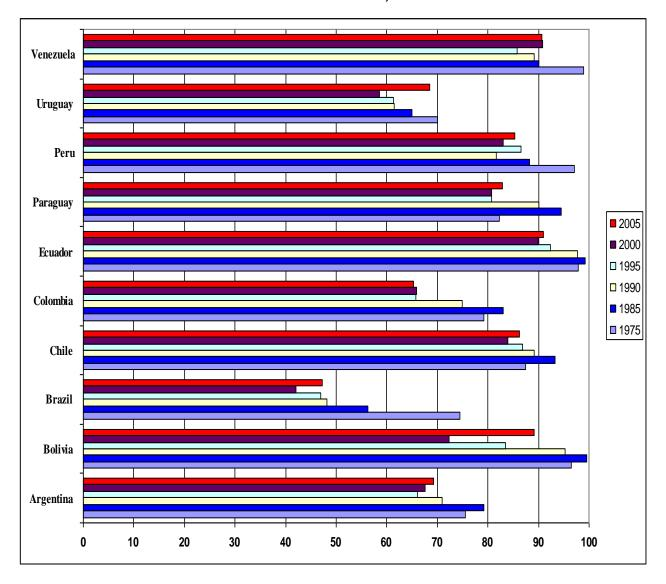


Figure 1. Exports of Natural Resources-Based Products as per centage of Total Exports South American Countries, 1975-2005

Source: UN COMTRADE and ECLAC. Sistema Interactivo Gráfico de Datos de Comercio Internacional (SIGCI).

Using the Herfindahl-Hirschman Index (HHI)³ – an index of concentration that takes into account the weighted average of exported goods – OECD (2008) finds that the lowest concentrations indices in South America are observed in Argentina and Brazil, with very low

³ HHI ranges between zero and one; the higher the index, the more exports concentrate in few products. The main drawback with this metric is due to the fact that different products exported by a country may not be actually an accurate measure of diversification in its export pattern. The products can belong to the same sector.

South America for the Chinese: A Trade-Based Analysis DEV/DOC(2010)6

HHIs: 0.049 and 0.033, respectively. It also finds that the specialisation has increased throughout the region. All South American countries, except Argentina, show a higher degree of export concentration than in the beginning of this century. The trend towards greater specialisation is most marked in Venezuela (with a HHI equal to 0.776), followed by Ecuador, Paraguay and Chile (Table 8 in the Statistical Annex I). These are the same countries that show the highest shares of primary products and natural resources-intensive manufactures in total exports (Table 7 in Annex I).

However, it seems that in prior decades South American economies experienced a different trend, according to Bebczuk and Berrettoni (2006). The authors show that between the mid-1960s and the late 1990s, the majority of South American countries diversified their export structure in line with a worldwide trend. For some reason, this converging trend subsided recently. The phenomenon of renewed specialisation after 2005 seems to be associated with the increase in the price of commodities and China's growing importance in the world trade and in the region, as discussed in the next section.

Trade partners

Table 2 shows the share of each South-American country's trade (exports plus imports) with major partners in total trade (exports plus imports) in 1990 and 2007. For all countries in the region, the United States and the Euro Area remain important trade partners. However, they are gradually less important than trade with China and than intra-regional trade, especially with Brazil. The change in China's share of the region's trade – from close to 0 in 1990 to as much as 20 per cent in Paraguay and 13 per cent in Chile in 2007 – is particularly remarkable.

Table 2. Most Important Trade Partners of South American Countries, 1990 and 2007

	Brazil		Argentina	l	Bolivia		Chile		Colombia	
	1990	2007	1990	2007	1990	2007	1990	2007	1990	2007
Trade in US\$ Bi	56.4	289.8	16.4	100.5	1.7	6.6	16.0	111.3	12.3	62.9
Partners (percent)										
Euro-11	22.5	20.5	25.96	14.62	11.0	6.4	24.3	17.2	19.6	11.8
United States	22.5	15.9	15.68	9.98	21.0	9.8	17.9	14.1	40.4	30.6
South America	11.5	17.8	24.55	38.25	44.8	65.8	15.5	17.2	11.3	20.6
Brazil			13.03	25.88	12.1	38.4	6.6	7.1	1.8	4.6
China	1.1	8.5	1.54	10.56	0.3	2.4	0.5	13.4	0.0	6.5
Others	42.4	37.3	19.24	0.71	23.0	15.6	35.2	31.1	28.6	30.5
Total	100.0	100.0	100.00	100.00	100.0	100.0	100.0	100.0	100.0	100.0
	Ecuador		Paraguay		Peru		Uruguay		Venezuela	1
	1990	2007	1990	2007	1990	2007	1990	2007	1990	2007
Trade in US\$ mi	9.8	27.9	2.4	9.4	6.4	47.0	3.0	12.1	24.7	133.4
Partners (percent)										
Euro-11	15.4	11.3	17.6	4.7	16.5	12.7	18.0	13.8	13.7	7.5
United States	33.9	32.9	8.6	5.7	25.0	21.0	9.9	9.4	50.2	37.1
South America	24.3	25.6	35.6	43.8	16.8	21.7	41.0	40.0	6.4	12.2
	24.5								T	
Brazil	2.4	2.7	22.5	19.3	4.5	6.2	26.5	17.6	2.5	3.6
					4.5 0.6	6.2 9.9	26.5 2.4	17.6 7.9	2.5 0.0	3.6 4.4
Brazil	2.4	2.7	22.5	19.3						

(US Dollars and per cent)

Source: IMF. Direction of Trade Statistics on line and ECLAC. Prepared by the authors.

Note: Euro-11 includes Germany, France, Italy, Austria, Belgium, Finland, Ireland, Luxembourg, the Netherlands, Portugal, and Spain.

China's importance as an active international trade player increased during the last 15 years and its impact on South America's trade is rather the rule than the exception. In this period, the share of total imports from China in total South-American imports more than doubled. It rose from 2 per cent in 1990 to 4.6 per cent in 2007, while the share of exports to China in total exports by South American countries increased from 0.30 per cent to 2.5 per cent in the same period. Figure 5 in the Statistical Annex I shows the increase of exports to China in each of the region's countries. In the some period, Brazil's trade with the region shows clear gains only with a few partners, such as Argentina (from 13 per cent to 26 per cent) and Bolivia (from 12 per cent to 38 per cent).

What happened in Brazil illustrates the shifting importance of trade partners in South America, as the United States and Europe lost importance in relative terms to both China and intra-regional trade. Figure 2 shows how much the United States have lost ground in Brazil's trade to the Euro Area, to countries in South America and to China. Even if, in 2008, China remained a less important partner than the other groups, its trade share in Brazilian trade had increased almost eightfold. By early 2009, China surpassed the United States as Brazil's most important single trade partner.

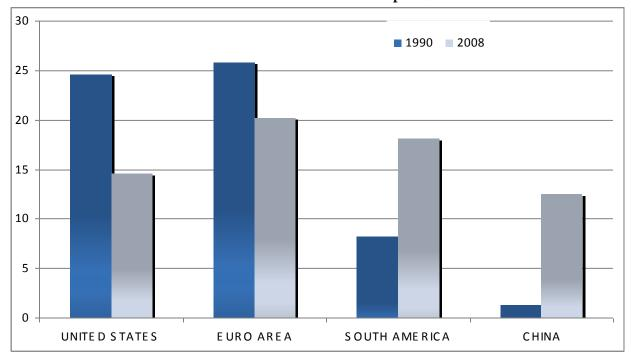


Figure 2. Brazil's Trade Partners 1990-2008 (Percent of total Brazilian exports)

Source: IMF. Directions of Trade Statistics on line. Authors' calculations.

At the same time, while the output co-movement between Brazil and the United States has been declining, output co-movement between Brazil and China has been increasing as shown in Figure 3. Lederman, Olarreaga and Perry (2009) attribute the rising correlation of business cycles between Brazil and China to demand spillovers rather than to changes in production structure asymmetries, bilateral intra-industry trade, and inter-industry trade. The authors explain the demand spillovers by the rising correlation of business cycles in China and India with world commodity prices, in which Latin America and the Caribbean tends to have a natural comparative advantage⁴.

Figure 3. Brazil: Output Co-movement with United States, Europe and China 1970-2007 (10-year-rolling correlations)



Source: World Bank. World Development Indicators on line. Authors' calculations.

⁴ See also Jansen, Lennon and Piermartini (2009).

South America for the Chinese: A Trade-Based Analysis DEV/DOC(2010)6

Increased Brazilian exports to China consisted mostly of primary products. Figure 4 shows the composition of Brazilian exports to China in 2007, with 75 per cent of exports consisting of primary products. The concentration of exports in primary exports to China from other South American countries is even more impressive than the share shown in figure 4. Primary products and natural resource-based manufactures represent more than 90 per cent of Chilean and Peruvian exports to China. China has endorsed South America's natural calling as an exporter of commodities.

In the next section we turn to an analysis of the short-term export dynamics in the region showing the role played by China.

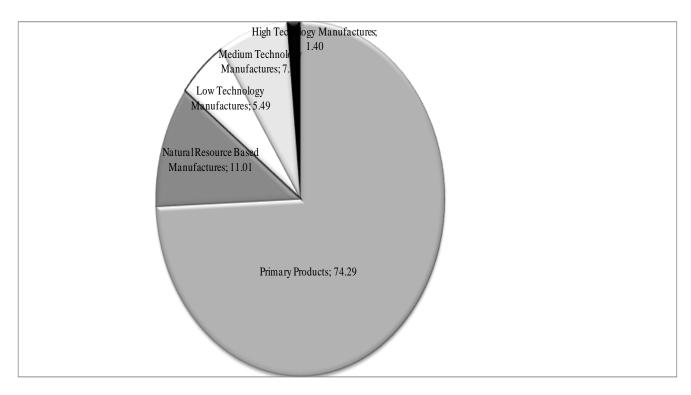


Figure 4. Brazil: Trade Specialisation with China 2007 (Percent)

Source: UN COMTRADE. United Nations Commodity Trade Statistics Database, DESA/UNSD

Export Dynamics

This section uses the vector autoregression (VAR) approach. It is a useful econometric model to capture the evolution and the interdependencies between the annual growth rates of each of South American countries' exports and the annual growth rates of major trade partners' total imports from the world. The data cover the period from 1980 to 2008, across 10 South

American countries and their most important trade partners: the United States, Europe and China. The period coincides with the remarkable increase in China's trade with the rest of the world. Annex II describes the data and their sources. Annex II also summarises the VAR approach used both in this section and in section II.

To exemplify the importance of China as a growing trade partner in South America, Table 3 reports the variance decomposition, i.e. the proportion of the forecast error variance in export growth in each of the South American countries explained by innovations to import growth in selected countries, such as Brazil, the United States, Euro Area and China. Table 3 also reports variance decomposition at 1-, 2-, 5- and 10-year horizons.

The results show that the growth rate of China's total imports from the world is more important for the growth rate of exports in each country of the region than the growth rate of the United States' and the Euro Zone's total imports from the world. Changes in the growth rate of Chinese imports accounts for a proportion between 30 and 74 per cent of the change in the growth rate of exports in the majority of South-American countries. Changes in the growth rate of US imports account for less than 10 per cent of the change in the growth rate of exports of each South American country on average. The importance of the growth rate of Brazilian imports for the dynamics of exports in the rest of the region is comparable to the importance of the United States in most cases and is more than twice that of the Euro Zone. Its importance is much smaller than that of China, except in the case of Uruguay.

In the case of Brazil, in addition to the growth rates of total imports from the world by the United States, the Euro Zone and China, estimations also used the total imports by the rest of the region. Changes in the growth rate of Chinese imports remain the most important variable, accounting for more than 40 per cent of the change in the growth rate of exports in Brazil, followed by the changes in the growth rate of US imports. Both China and the United States are more important for the dynamics of Brazilian exports than shocks in the growth rates of imports of the Euro Zone and the South American countries.

The fast growth in the Chinese international trade has had significant impact on the region's trade. Since the beginning of 2009, China has become the most important partner of Brazil, the largest South-American economy. The United States and Europe are still very important trade partners to the entire region. But they have lost importance to the acceleration of trade in relation to China. The increased trade with China reinforces Brazil's standing as an exporter of natural resources based products, as it does confirm South America's position as a commodities exporting region.

DEV/DOC(2010)6

Table 3. Cholesky Decomposition: Export Dynamics in South America

Argentina

			Import Growth United	Import Growth Euro	Import Growth
Period	Export Growth Argentina	Import Growth Brazil	States	Area	China
1	100.00	0.00	0.00	0.00	0.00
2	81.41	5.26	3.59	4.12	5.59
5	41.76	7.39	4.91	4.30	41.60
10	27.76	8.34	2.64	5.43	55.81

Bolivia

			Import Growth United	Import Growth Euro	Import Growth
Period	Export Growth Bolivia	Import Growth Brazil	States	Area	China
1	100.00	0.00	0.00	0.00	0.00
2	76.75	11.87	0.18	7.02	4.16
5	40.54	7.79	11.32	3.88	36.44
10	39.99	6.42	10.63	1.88	41.05

Brazil

		Import Growth South	Import Growth United	Import Growth Euro	Import Growth
Period	Export Growth Brazil	America	States	Area	China
1	100.00	0.00	0.00	0.00	0.00
2	57.19	1.18	0.00	2.78	38.83
5	31.56	4.48	4.19	7.31	52.44
10	27.03	9.82	2.55	12.99	47.58

Chile

			Import Growth United	Import Growth Euro	Import Growth
Period	Export Growth Chile	Import Growth Brazil	States	Area	China
1	100.00	0.00	0.00	0.00	0.00
2	81.94	9.00	0.05	3.03	5.95
5	45.02	6.21	8.94	2.20	37.61
10	36.97	5.35	8.51	1.30	47.85

Colombia

			Import Growth United	Import Growth Euro	Import Growth
Period	Export Growth Colombia	Import Growth Brazil	States	Area	China
1	100.00	0.00	0.00	0.00	0.00
2	63.78	4.38	0.02	1.65	30.15
5	21.43	6.99	5.44	3.60	62.51
10	8.43	8.21	5.03	4.94	73.36

Ecuador

			Import Growth United	Import Growth Euro	Import Growth
Period	Export Growth Ecuador	Import Growth Brazil	States	Area	China
1	100.00	0.00	0.00	0.00	0.00
2	77.17	8.00	0.70	4.08	10.03
5	47.17	4.91	8.69	2.69	36.51
10	42.30	4.17	8.21	1.86	43.44

Paraguay

			Import Growth United	Import Growth Euro	Import Growth
Period	Export Growth Paraguay	Import Growth Brazil	States	Area	China
1	100.00	0.00	0.00	0.00	0.00
2	81.24	7.04	3.47	7.70	0.53
5	54.20	9.63	6.53	7.45	22.17
10	32.58	13.50	3.95	7.06	42.88

Peru

			Import Growth United	Import Growth Euro	Import Growth
Period	Export Growth Peru	Import Growth Brazil	, States	Area	China
1	100.00	0.00	0.00	0.00	0.00
2	76.64	9.26	0.03	3.14	10.91
5	41.74	4.57	8.83	1.92	42.91
10	37.65	3.32	9.13	0.71	49.17

South America for the Chinese: A Trade-Based Analysis

DEV/DOC(2010)6

Uruguay

			Import Growth United	Import Growth Euro	Import Growth
Period	Export Growth Uruguay	Import Growth Brazil	States	Area	China
1	100.00	0.00	0.00	0.00	0.00
2	71.33	2.20	0.57	10.83	15.04
5	29.34	20.24	6.49	8.89	35.01
10	13.93	30.33	4.22	13.07	38.43

Venezuela

			Import Growth United	Import Growth Euro	Import Growth
Period	Export Growth Venezuela	Import Growth Brazil	States	Area	China
1	100.00	0.00	0.00	0.00	0.00
2	79.96	4.69	6.46	1.07	7.80
5	52.63	11.10	4.29	1.71	30.26
10	31.75	16.29	3.29	2.52	46.13

II. NATURAL RESOURCES AND ECONOMIC PERFORMANCE IN SOUTH AMERICA

Since the region is so dependent on commodities exports, it is natural to ask whether South America is a victim of the natural resource curse, a long-standing hypothesis. The economist's case for a negative impact of natural resources on growth includes arguments such as:

1. The "Dutch disease".

A rise in the value of natural resource exports induces a real exchange rate appreciation which makes exporting other goods more difficult. If the manufacturing sector is a source of sustainable growth (through human capital creation, for instance), the impact on growth will be adverse. See, for instance, Sachs and Warner (2001).

2. Insufficient investment in education.

When a country's income depends on investment in manufacturing and sophisticated service activities, human investment is an essential part of wealth creation. Learner *et al.* (1999) has shown (using the three-factor, n-good model) that countries rich in natural resources can have a path of development that is very unlike the paths taken by resource-poor countries. They can delay the greater equality engendered by manufacturing and the accumulation of human capital it requires, with an adverse effect on growth.

3. Weak unaccountable states.

One can also hypothesize that unearned riches are a curse because governments get fat on revenue from primary activities and do not have to tackle the far more difficult task of creating a framework of laws and institutions that generate sustained growth and stable tax revenues. See, for instance, Sala-i-Martin and Subramanian (2003). A massive inflow of natural resource revenues produces perverse political effects such as corruption and clientelism. Manzano and Rigobon (2007) find that the curse operates through debt-overhang and their finding supports the perverse voracity effect of natural resources on economic performance.

As pointed by Dunning (2008), there are many "channels through which resources might affect productivity. Resources may shape rent seeking, but they could also influence the extent of taxation, the nature of spending on public goods, and other fiscal policies." But the nature of these effects may, in turn, depend on institutions, such as the political regime, or on cultural traditions.

Development is subject to the wise, or foolish, decisions society makes. Different results can come from similar situations because unexpected factors (such as good luck or

psychological variables, for instance) are impossible to measure or calculate in advance. Policy packages adopted in South America are often similar and give different results in different countries⁵.

If this is the case, it is no surprise that well-being varies widely across resource-rich countries, as illustrated by the United Nation's Human Development Index. Norway, a major oil producer, ranks at the top of the index, while the lowest-ranked countries include resource abundant Nigeria and Angola. Such disparity makes empirical evidence of the curse of natural resource elusive. So much so that Lederman and Maloney (2008) claim that such curse does not exist.

Lederman and Maloney (2008) emphasize the difficulty of finding good proxies for resource abundance and point to the fact that findings are not robust. One is not surprised by the results of their analysis given the complexity of the issues involved in the conventional wisdom. But their tests are also subject to criticism (Dunning, 2008, Shelton, 2008) and the intuition behind the perception that natural resource booms cripple non-resource export sectors, create rent-seeking incentives , inhibit other forms of productive activity, and foster corruption remains strong.

In the case of South American countries, it is common to attribute their weak performance relative to other regions to instability coming from a combination of weak fiscal stance and the natural resource curse. We begin by observing that there are high and significant correlations between growth in South American countries and the price of commodities (Table 4). Of course, these correlations do not show causality, but are consistent with stories told about the dependence of South America's growth on the behaviour of commodity prices.

Commodity Prices, Terms of Trade and Real Exchange Rates

Swings in commodity prices are not reflected one for one in movements in terms of trade in South America. We showed in part A that commodities are not only an important part of South America's exports, but that primary commodities and natural resources-based manufactures also account for an important share of these countries' imports. It is important to check the impact of terms of trade, a relevant variable in several empirical studies on growth.

Astorga (2009) – intrigued by the negative association between trade openness and growth on his estimation of determinants of long-term growth in the six largest economies of Latin America over the 1900-2004 period – tests if high openness can be harmful to growth in the context of specialisation in primary products. Adjusting the openness variable to changes in export composition over the century, he finds that the export diversification index leads to mixed results: in some regressions it is not significant and its inclusion does not affect the strength of the openness coefficient; in others he obtains some evidence that the degree of export diversification influences the impact of growth on openness.

⁵ See, for instance, Prichett and Woolcock (2004) and Kohli (2004).

South American Countries, 1980-2008								
	Coefficient of Correlation	Coefficient of Correlation						
	with the Non-Fuel	with a Selected						
Country	Commodity Price Index	Commodity Price Index [‡]						
Argentina	0.33*	0.27* [Soya beans]						
Bolivia	0.47**	0.20* [Petroleum]						
Brazil	0.11	0.07 [Agricultural Raw Materials]						
Chile	0.20	0.16 [Copper]						
Colombia	0.60**	0.39** [Petroleum]						
Ecuador	0.18	0.16 [Petroleum]						
Paraguay	0.49**	0.44** [Soya beans]						
Peru	0.17	0.21* [Copper]						
Uruguay	0.40**	0.27* [Food]						
Venezuela	0.43**	0.35** [Petroleum]						

Table 4. Coefficient of CorrelationBetween GDP growth rates and Commodity Price IndicesSouth American Countries, 1980-2008

Notes: *, **, and *** significant at 1%, 5%, and 10%, respectively.

[‡] Commodities selected according to theirs predominance in country's exports of goods.

Source: ECLAC (Cepalstat) and IMF (IFS on line).

To capture some of the consequences of resource windfalls on growth (through its "Dutch disease" effect) Astorga tests for the impact of the real effective exchange rate (with a rise meaning real depreciation) and finds a significant positive link between the two variables.

Loyaza, Fajnzylber and Calderón (2005) also find that negative terms-of-trade shocks have the effect of slowing down the growth rate of Latin-American and Caribbean economies and that overvalued real exchange rates are also detrimental to growth.

Real exchange rate overvaluation is an important variable related to external imbalances and the risk of balance-of-payments crises. But increases in commodity prices are not the only source of real exchange rate overvaluation in South America. As observed in Loyaza, Fajnzylber and Calderón (2005), real exchange rate overvaluation also "captures the impact of monetary and exchange rate policies." This origin of overvaluation is related to the continent's openness to capital flows, which obliges monetary authorities to face conflicting goals when fiscal policy is expansionary. To guarantee stability, monetary authorities keep interest rates high and the exchange rate appreciates. Real exchange rate overvaluation distorts the allocation of resources between the exporting and domestic sectors. This misallocation leads to large external imbalances, whose correction is frequently accompanied by balance-of-payments crises and followed by sharp recessions.

This section does not use growth equations as found in Astorga (2009) or in Loyaza, Fajnzylber and Calderón (2005). But using the VAR approach, it tests the relative importance for

growth in South American countries between 1980 and 2007 of shifts in commodity prices, terms of trade, and the real exchange rate.

The variance decompositions do not provide indication of the direction of the effects of price variables. But impulse response functions were run and they generally indicate that a shock to price variables initially produces a positive impact on GDP growth as expected. All three price variables have the expected sign: an increase in the commodity price index, an improvement in the terms of trade and a real devaluation increase the GDP growth rate. This impact remains significant for two periods and then becomes insignificant. These findings are available upon request.

Table 5 shows the results of the VAR models of GDP growth and a commodity price index, the terms of trade of the country (measured as the ratio between the dollar price of its exports and the dollar price of its imports) and the real effective exchange rate of the country in relation to major partners.

Among the three price variables (that supposedly have an impact on growth through their impact on external revenues and uncertainty), the VAR methodology shows that terms of trade and real effective exchange rate are as important as the commodity price index in explaining growth in South American countries.

As shown in Table 5, terms of trade explain a significant proportion of the forecast error variance in GDP growth for Brazil (25 per cent), Paraguay (32 per cent), and Venezuela (26 per cent). The commodity price index explains an important part of the changes in GDP growth in six out of ten countries in the region: Bolivia (27 per cent), Chile (17 per cent), Colombia (47 per cent), Ecuador (15 per cent), Paraguay (49 per cent), and Venezuela (18 per cent). They are the same countries with the highest concentration indices by products as measured by the Herfindahl-Hirschman Index (HHI), reported in table 8 (in Annex I).

Table 5 also shows that changes in the exchange rate explain significant portions of the forecast error variance in GDP growth at each time horizon, except for Colombia, Ecuador, Paraguay and Uruguay. Furthermore, the results are unchanged when the VAR lag length is altered. Although altering the VAR lag changes point estimates in some measure, the significance of the point estimates is unchanged when the VAR lag is altered.

	ina		Bolivia		
~	l GDP Growth	Commodity Price Index	Period	GDP Growth	Commodity Price Index
1	93.87	6.13	1	98.75	1.255
2	94.21	5.79	2	83.53	16.47
3	94.25	5.75	3	72.87	27.13
[1				
		Real Effective Exchange			Real Effective Exchange
	l GDP Growth	Rate	Period	GDP Growth	Rate
1	71.89	28.11	1	99.95	0.05
2	75.16	24.84	2	67.62	32.38
3	75.11	24.89	3	63.38	36.62
Period	GDP Growth	Terms of Trade	Period	GDP Growth	Terms of Trade
1	89.89	10.10	1	100.00	0.00
2	89.81	10.19	2	97.49	2.51
3	89.97	10.03	3	96.95	3.05
Brazil	1		Chile		
Perio			Period	GDP Growth	Commodity Price Inde
d	GDP Growth	Commodity Price Index	1	100.00	0.00
1	99.89	0.10	2	89.49	10.51
2	93.79	6.21	3	83.03	16.97
3	91.56	8.44		·	
	· · ·		Perio		
			1 0110		Real Effective Exchang
Perio		Real Effective Exchange	d	GDP Growth	Real Effective Exchang Rate
Perio d	GDP Growth	Real Effective Exchange Rate		GDP Growth 70.54	
_	GDP Growth 73.68		d		
d	1	Rate	d 1	70.54	Rate 29.46
d 1	73.68	Rate 26.32	d 1 2	70.54 74.99	Rate 29.46 25.01
d 1 2	73.68 73.37	Rate 26.32 26.63	d 1 2	70.54 74.99	Rate 29.46 25.01
d 1 2	73.68 73.37	Rate 26.32 26.63	d 1 2 3	70.54 74.99	Rate 29.46 25.01
d 1 2 3 Perio	73.68 73.37	Rate 26.32 26.63	d 1 2 3 Perio	70.54 74.99 73.82	Rate 29.46 25.01 26.18
d 1 2 3 Perio	73.68 73.37 69.86	Rate 26.32 26.63 30.14	d 1 2 3 Perio d	70.54 74.99 73.82 GDP Growth	Rate 29.46 25.01 26.18 Terms of Trade
d 1 2 3 Perio d	73.68 73.37 69.86 GDP Growth	Rate 26.32 26.63 30.14	d 1 2 3 Perio d 1	70.54 74.99 73.82 <i>GDP Growth</i> 99.49	Rate 29.46 25.01 26.18 Terms of Trade 0.51
d 1 2 3 Perio d 1	73.68 73.37 69.86 <i>GDP Growth</i> 75.74	Rate 26.32 26.63 30.14	d 1 2 3 Perio d 1 2	70.54 74.99 73.82 <i>GDP Growth</i> 99.49 90.93	Rate 29.46 25.01 26.18 Terms of Trade 0.51 9.07
d 1 2 3 Perio d 1 2 3	73.68 73.37 69.86 GDP Growth 75.74 74.43 74.48	Rate 26.32 26.63 30.14	d 1 2 3 Perio d 1 2 3	70.54 74.99 73.82 <i>GDP Growth</i> 99.49 90.93 87.87	Rate 29.46 25.01 26.18 Terms of Trade 0.51 9.07
d 1 2 3 Perio d 1 2 3 Colomb	73.68 73.37 69.86 GDP Growth 75.74 74.43 74.48	Rate 26.32 26.63 30.14	d 1 2 3 Perio d 1 2 3 Ecuado	70.54 74.99 73.82 <i>GDP Growth</i> 99.49 90.93 87.87	Rate 29.46 25.01 26.18 Terms of Trade 0.51 9.07 12.13
d 1 2 3 Perio d 1 2 3 Colomb	73.68 73.37 69.86 GDP Growth 75.74 74.43 74.48	Rate 26.32 26.63 30.14	d 1 2 3 Perio d 1 2 3 Ecuado	70.54 74.99 73.82 <i>GDP Growth</i> 99.49 90.93 87.87	Rate 29.46 25.01 26.18 Terms of Trade 0.51 9.07

Table 5. Cholesky Decomposition: GDP Growth Dynamics

С	Colombia					Ecuador					
ŀ	Period	iod GDP Growth Commodity Price Index			Period	GDP Growth	Commodity Price Index				
	1	68.40	31.60		1	100.00	0.00				
	2	56.19	43.81		2 86.64 13.3		13.36				
	3	53.09	46.91		3	84.83	15.17				
ŀ	Period GDP Growth Real Effective Exchange Rate					Real Effective Exchange					
	1	100.00	0.00		Period	GDP Growth	Rate				

South America for the Chinese: A Trade-Based Analysis

DEV/DOC(2010)6

2	99.87	0.13	1	94.71	5.29
3	99.77	0.23	2	94.70	5.30
			3	94.70	5.30
Period	GDP Growth	Terms of Trade			
1	94.15	5.85	Period	GDP Growth	Terms of Trade
2	84.64	15.36	1	100.00	0.00
3	84.34	15.66	2	87.61	12.39
			3	86.34	13.66

Paragua	ny		Peru				
Period	GDP Growth	Commodity Price Index	Period	GDP Growth	Commodity Price Index		
1	100.00	0.000000	1	96.09	3.91		
2	62.19	37.80912	2	96.27	3.73		
3	3 51.08 48.91501		3	96.31	3.69		
		Real Effective Exchange			Real Effective Exchange		
Period	GDP Growth	Rate	Period	GDP Growth	Rate		
1	100.00	0.00	1	100.00	0.00		
2	99.94	0.06	2	86.57	13.43		
3	99.94	0.06	3	85.31	14.69		
Period	GDP Growth	Terms of Trade	Period	GDP Growth	Terms of Trade		
1	72.43	27.57	1	90.20	9.80		
2	68.08	31.92	2	91.54	8.46		
3	67.93	32.06	3	91.76	8.24		

Urugua	ay		Venezu	ela	
Perio			Period	GDP Growth	Commodity Price Index
d	GDP Growth	Commodity Price Index	1	86.69	13.31
1	100.00	0.00	2	83.07	16.93
2	98.07	1.93	3	82.20	17.80
3	96.77	3.23			
			Perio		Real Effective Exchange
Perio		Real Effective Exchange	d	GDP Growth	Rate
d	GDP Growth	Rate	1	96.30	3.70
1	97.32	2.68	2	81.86	18.14
2	96.30	3.70	3	81.87	18.14
3	95.83	4.18			
			Perio		
Perio			d	GDP Growth	Terms of Trade
d	GDP Growth	Terms of Trade	1	100.00	0.00
1	100.00	0.00	2	74.42	25.58
2	96.41	3.59	3	74.04	25.96
3	96.30	3.70			

Volatility

Commodity prices are very volatile and this implies very volatile income sources. Volatile income sources generate uncertainty which reduces investment. Furthermore, governments underinvest in public goods when beset with revenue instability, and pro-cyclical international capital flows amplify the fluctuations in income. The results are boom-bust cycles.

Blattman, Hwang and Williamson (2007) show that, between 1870 and 1939, volatility of terms of trade accounts for a substantial degree of the divergence in incomes within the sample of small, commodity dependent periphery nations as well as under-performance of the periphery as a whole relative to such nations as the United States and Western Europe. Most countries in the periphery specialised in the export of just a handful of primary products and some of these commodities have been more price volatile than others. Those with more volatility have grown more slowly relative to the industrial leaders. One channel of impact seems to be the adverse effect of volatility on foreign investment.

This section also uses a balanced panel formed by the variables of ten South American countries between 1980 and 2007 to test the importance of the volatility of the terms of trade to the economic performance of the region. The general model is described by:

(1)
$$\hat{y}_{it} = \alpha_i + \beta_1 y_{i0} + \beta_2 \hat{y}_{it-1} + \beta_3 \Delta \theta_{it} + v_{it}$$

where \hat{y}_{it} is the growth rate of GDP per capita of country i in year t, α_i embodies all the observable effects and specifies an estimable conditional mean, y_{i0} is the GDP per capita of country i in 1980, and $\Delta \theta_{it}$ is the proxy for the volatility of the terms of trade of country i in year t, measured by the first difference of the terms of trade.

As our estimated models are controlled only for one explanatory variable, critics will point to the omitted variables problem. Much of the empirical literature on growth has focused on estimating cross-country regressions. This literature has been plagued, however, by severe methodological problems like the omitted variable bias (Agénor, 2004). Omitting variables causes bias in estimation. However, panel data enable corrections of this problem (see Woodridge, 2002). "Indeed, some would claim that the ability to deal with this omitted variable problem is the main attribute of panel data" (Kennedy, 2003: 302).

It is also worth observing other attributes of panel data analysis. This approach deals with heterogeneity across individuals and creates more variability through the combination of variation across individuals with variation over time, thus alleviating multicollinearity problems. Then, even though we estimate a simple analytical model, it allows the inference of the role played by the volatility of terms of trade in explaining growth performance in South America. Although the endogeneity bias remains a problem (as it results from a failure to account for the endogenous nature of the main explanatory variable) it is possible to address this issue (and also the omitted variable bias) by the use of dynamic panel data technique, i.e. the Arellano-Bond estimator. We make use of this procedure.

Table 6 reports results for pooled regressions and for a fixed effect model⁶. The coefficient for the initial GDP per capita is small and not significant. The coefficient for $\Delta \mathcal{O}_{it}$ has the expected sign. In the regressions where lagged $\Delta \mathcal{O}_{it}$ is used, its coefficient is positive and statistically significant.

⁶ Models used include pooled regressions and a fixed effects model. The first approach can be used when the groups to be pooled are relatively similar or homogenous. Level differences can be removed by 'mean-centering' (similar to Within-Effects Model) the data across the groups (subtracting the mean or average of each group from observations for the group). The fixed effects models measure differences in intercepts for each groups, calculated using a separate dummy variable for each group. The approach is also called "Least Squares Dummy Variable" method for this reason. This is basically an OLS model with dummy variables to control for group differences, assuming constant slopes (coefficients) for independent variables and constant variance across groups.

Table 6. Empirical Results – Panel Data Analysis (1980-2007)

Dependent Variable: GDP Growth

Explanatory	Pooled Re	gression M	odels		Fixed Effe	ct Models			Arellano a	nd Bond		
Variables	Model	Model	Model	Model 2b	Model	Model	Model 3a	Model 4a	Model	Model 2b	Model 3b	Model
	1a	2a	1b		3b	4b			1b			4b
Constant	1.828**	1.885**	1.882**	1.885**	2.54	2.139	1.626**	1.584**	3.24**	3.25**	3.51	2.139
	(0.310)	(0.311)	(0.311)	(0.311)	(1.89)	(1.628)	(0.524)	(0.527)	(1.02)	(1.03)	(1.09)	(1.628)
Initial Income					0.0001	0.0005*	0.001	0.0009			0.0001	0.0005*
					(0.0001)	(0.000)	(0.001)	(0.001)			(0.0001)	(0.000)
GDP Growth_1	0.341**	0.341**	0.332**	0.341**	0.270**	0.273**	0.339**	0.339**	0.401**	0.403**	0.400**	0.273**
	(0.056)	(0.057)	(0.058)	(0.057)	(0.060)	(0.062)	(0.056)	(0.057)	(0.008)	(0.057)	(0.060)	(0.062)
ΔT_{OT}	0.030		0.027		0.022		0.029		0.051		0.052	
	(0.211)		(0.021)		(0.021)		(0.021)		(0.04)		(0.021)	
$\Delta T_{o}T_{1}$		0.051**		0.051**		0.043**		0.050**		0.058**		0.043**
		(0.021)		(0.021)		(0.021)		(0.021)		(0.02)		(0.021)
R Squared	0.13	0.15	0.14	0.15	0.17	0.18	0.13	0.15	0.10	0.10	0.12	0.18
Adjusted R Squared	0.12	0.14	0.11	0.14	0.13	0.14	0.12	0.14	0.11	0.10	0.12	0.14
F-Statistics [Prob]	19.6[0.00	21.8[0.00	3.79[0.00	21.82[0.00	4.24[0.00	4.42[0.00	13.11[0.00	14.69[0.00				4.42[0.00
Cross-Sections]]]]]]]]	10	10	10	1
Period Included	10	10	10	10	10	10	10	10	27	26	27	10
Total Panel	27	26	27	26	27	26	27	26	270	260	270	26
Observations	270	260	270	260	270	260	270	260				260

Note: * and ** mean statistically significant at 1 and 5 per cent, respectively. Standard errors in parentheses.

Policy Response

Even if the volatility of commodity prices and the relative magnitude of the sector in South American countries imply huge swings in revenues, it would still be true, that if spent wisely, revenues from commodities can be a source of wealth and even innovation. But, "if spent poorly, they can lead to fiscal imbalances and a politics rife with corruption, squabbling, and clientelism, which in turn contribute to future macroeconomic mismanagement," as Shelton (2008) pointed out.

What is more important to break the deadly cycles that result from the wild swings in commodity prices and terms of trade: to diversify exports or to introduce a counter cyclical fiscal policy?

Unlike Brazil, which diversified her exports away from primary goods, but did not solve her fiscal imbalances, Chile's economy still relies on agricultural products, copper and other metals for more than 70 per cent of its export revenues. At a first glance, Chile appears extremely vulnerable to an inversion in the price of commodities. After all, they account for more than 70 per cent of the country's exports. Furthermore, the relationship between Chile's international reserves and GDP is one of the lowest in the region.

Chile's government, however, adopted a prudent policy. By embracing a countercyclical fiscal policy it turned itself into a clear economic success in contrast with other South American countries where uncertainty still prevails⁷. Chile's cumulative fiscal surplus between 2006 and 2008 was near 22 per cent of GDP. At the end of 2008, the government had 15 per cent of GDP in assets (USD20 billion in the main Economic and Social Stabilization Fund, USD2.5 billion in the Pensions Reserve Fund and USD2.8 billion in the Treasury). As argued in Cardoso (2008), thanks to counter cyclical fiscal policies, Chile appears to have attacked the underlying fragility of Latin American economies and, thus, is now able to respond to recessions that follow a reversal of terms of trade with expansionary policies.

In Brazil, as much as in the rest of the region, government debt has shown a downward trend since 2003. Calderón and Fajnzylber (2009) observe that, while this trend "has been partly due to rapidly increasing commodity prices, more sustainable fiscal policies have also been a contributing factor. However, Latin governments have continued to under-save in good times and therefore fiscal policy has remained pro-cyclical, thus weakening the ability to protect the poor and maintain infrastructure investments during bad times. Financing and institutional constraints to more counter-cyclical fiscal policies still remain in most countries." They are lowest in Chile and highest in Ecuador and Venezuela.

Unlike Chile that managed to generate and maintain a fiscal surplus in the boom years, Brazil continued to produce fiscal deficits due to the dizzying increase in public spending and despite an ever heavier tax burden. Until 2007, such fiscal policy contributed to currency

⁷ Chile's Structural Fiscal Rule is based on an annual structural-surplus target. Structural balance is defined as the difference between structural fiscal revenues and observed fiscal expenditures. For details on this fiscal rule see IADB (2008).

overvaluation, as the exaggerated growth of government spending heated the economy and led to expectations of interest rate hikes, which in turn contributed to the appreciation of the currency. This combination of policies was risky as the last quarter of 2008 has proved. The reduced flow of capitals to emerging countries and the effects of a reversal in the terms of trade pushed the country into recession in 2009.

Yet, the current crisis is different from crises Brazil faced in the past. The external shock – which combined the decline in commodity prices with a credit crunch and was followed by a depreciation of the exchange rate – has not been followed by an increase of the public debt-to-GDP ratio, as used to be the case when a negative terms of trade shock occurred in the past. On the contrary, because the Central Bank accumulate reserves during the boom years and the government used the real appreciation between 2003 and 2007 to get rid of US dollar-denominated debt, the country turned into a net external creditor and the depreciation of the currency led to a decline of the debt-to-GDP ratio, improving rather than deteriorating solvency. As a consequence, the primary surplus level consistent with debt stability is now lower than it was before. At the same time, as the Central Bank reduces the basic interest rate, there is room for some fiscal expansion. And contrary to what happened in previous crises generated by external shocks, this time fiscal policy is not required to be pro-cyclical.

Yet, there are reasons for concern. Part of the increase in tax revenues observed between 2004 and 2007 reflected the economic expansion. A recession implies falling tax revenues. Moreover, most of the government expenditures are permanent in nature as they are concentrated in the public sector payroll and social security pensions. Past decisions on the minimum wage and civil servants wages should push current spending up, while tax collection is declining. As compared to temporary spending in public investment, the growing permanent expenditures of Brazil's government are an inferior tool to implement countercyclical fiscal policy. The room for fiscal expansion that resulted from the decline of the public debt is being filled by lower revenues and higher current spending. There will not be room for public investment growth. If, over the past four years, the Brazilian government had made better use of the favorable international conditions and had reduced fiscal rigidities, today it would be in a better position to respond to the external turbulence.

Without a doubt, the biggest challenge to Brazil, as well as to the rest of the region with the exception of Chile, is what was left largely unreformed in the 1990s: the State. In Ecuador and Venezuela, the situation is even more difficult than in other countries because governments overspent their oil revenues during the boom years and now face more serious constraints. They could follow Chile's example, because an unreformed state is toxic in a country dependent on export revenues of natural resources, a vocation that China's growing importance in the region has exacerbated⁸.

⁸ The authors believe the region can continue to exploit its comparative advantages with good results if it adopts the right fiscal policy. The authors do not share the view (advocated in Paus (2009), for instance) which recommends the adoption by Latin American countries of China's industrial policy: a deliberate promotion of specific sectors.

III. SHIFTING POWER IN THE REGION

It took the US the entire 19th century to build its hegemony in the Americas, before conquering it in the 20th century. Thomas Jefferson, President between 1801 and 1809, viewed South America simply as the continent that should be under US control. The longest-lasting principle of American diplomacy came from President James Munroe's doctrine, enunciated in 1823. He proclaimed that any interference by the Old World in the New would be considered "a direct threat to the US" and advised Europe to leave "America for the Americans." At the time, the US military might was practically insignificant, which is perhaps why the world paid scant attention to the Monroe Doctrine. However, it was met with implicit approval from England, which saw it as an extension of the Pax Britannica.

The influence of the Monroe Doctrine was strengthened by Theodore Roosevelt in blocking the threat of European intervention in Venezuela and the Dominican Republic in 1905. But, under President Calvin Coolidge, in 1928, the Clark memorandum rejected the Roosevelt Corollary and, in 1934, Franklin Roosevelt substituted military interventionism for a "good neighbour policy." American influence was maintained throughout the rest of the 20th century.

Now, this hegemony is being questioned. The wave of globalisation that began before World War I and built up strength from the 1970s onwards, accelerated until the end of the 20th century. As this wave gained momentum, geographic distances between countries began to lose importance. American dominance in the Western hemisphere, with its roots in proximity, could be coming to an end. South America's natural resources are reaching all four corners of the world in increasingly shorter times. China's presence in the region has seen dizzying growth over the last ten years.

So, what are the implications of these changes in global power for South America over the long term? There are three possible scenarios. The first one is: more of the same. Neglected by the three current superpowers (the US, China and the EU), the forgotten continent will continue to be America's backyard. This is a long established tradition that seems practically immutable.

Even if globalisation comes to suffer because of the current crisis, the second scenario is a variation of the first, with the difference lying in substitution of China for the US. Thus, the region's growth would continue to be tied to the behaviour of commodity prices.

The third, more optimistic scenario depends on the economic integration of South America's countries. United, the continent would gain greater global presence.

Is Brazil capable of playing a unifying influence in the region? Can the region play a more important role in the international arena? Or will the now challenged US hegemony just yield to China's supremacy in the region and leave current tasks unresolved?

With territorial contiguity, only two major and similar languages, and virtually no military tensions, South America should have been able to achieve greater integration than it has to date. But regional integration has proved hard to attain. Excessively volatile exchange rates have been an impediment to both macro-coordination and sustainable agreements. Within Mercosur, barriers to trade are multiplying rather than subsiding. Its member States (Argentina, Brazil, Paraguay and Uruguay) failed to adopt a common stance in the Doha talks.

In mid-December 2008, some analysts saw the possibility of Brazil leading a movement of converging Latin American interests at the Costa do Sauipe meeting that excluded the US and Canada. Brazil and Cuba united to remove Hugo Chávez from centre stage. But the meeting clearly showed that ideological distances between South American countries can be too much to bear. The proof of the divide was evident in the absence of two Heads of State: Colombia's Álvaro Uribe and Alan Garcia, from Peru. Garcia justified his absence by stating he does not sit down with dictators. Despite the efforts of both Fernando Henrique Cardoso and Lula, the South American union remains fragmented.

Mercosur

The process of approximation between Argentina, Brazil, Paraguay and Uruguay that resulted in the formalization of Mercosur 18 years ago has a long history of advances and setbacks caused by diverse political agendas, economic asymmetries and the differing characters of each of these countries as regards external trade partnerships.

The redemocratisation of Argentina and Brazil in the 1980s and the Second Montevideo Treaty (which created ALADI [the Latin American Integration Association]) brought the two countries together. Presidents Raul Alfonsín (Argentina) and José Sarney (Brazil) signed the integration Treaty in 1988. The political decision in favor of the quadrilateral format in the initial years of the Carlos Menén and Fernando Collor de Mello governments resulted, in 1990, in the Buenos Aires Act and, a year later, in the Treaty of Asunción.

Among the external factors that acted in favor of the formation of Mercosur, the following are worth noting: challenges created by the entry into force of the free trade agreement between Canada and the US, in 1989, and the perspective of its expansion to other countries in the Hemisphere; the Single European Act of 1986; and the non-conclusion of the Uruguay Round, in December of 1990.

The initial discussions involved Chile and Uruguay, although Paraguay had not yet been included. Chile decided not to join the common market project. The tariff proposals went against its profile of a single, horizontal and exclusive 11 per cent tariff, at a time when Brazil and Argentina still had average import tariffs of over 40 per cent, with peaks occasionally reaching above 100 per cent. Once Paraguay had rehabilitated itself (at least for a while) from a dictatorial past, it was incorporated into the talks because Brazil regarded its admission as a member to be into the block as a means of regulating the illegal trade over the border between the two countries.

The Treaty of Asunción of 1991, which formally created Mercosur, preserved political reciprocity and equal rights and obligations among the member countries, despite their differences. The treaty proposed the constitution of a future common market and established ambitious deadlines for the harmonization of sectoral policies and the coordination of macroeconomic policies.

Mercosur's development underwent various phases. The transitional phase foreseen in the treaty was set to last until the end of 1994. It was followed by a phase of the institutional configuration of the customs union, begun in 1995, and regional trade grew until 1998. This was then followed by a period of many conflicts and, finally, the acceleration of trade from 2003 onwards, until mid-2008.

Intra-Mercosur trade, in its initial golden period, increased from 4 billion dollars in 1990 to 20 billion by 1998. But, in 2000, it fell to 18 billion. There was a confluence of an open political and economic crisis, with a devaluation of the Brazilian Real in January of 1999 and the threat of "Dollarization" in Argentina. The fluctuation of the Real exacerbated macroeconomic divergence among the Mercosur countries and interrupted the institutional progress of the customs zone. Trade disputes multiplied. Mercosur's agreements with the rest of the world progressed no further. Brazil and Argentina disagreed about which position to take regarding the United States, with Brazil showing disinterest in the FTAA.

In 2002, the IMF abandoned Argentina and the country's pleas to Brazil for help fell on deaf ears. Discordance regarding common external tariffs grew and Argentina's President Nestor Kichner wanted to create a safeguard mechanism that allowed for the imposition of trade barriers should a member country feel that local industry was in jeopardy. The chances of integration seemed ever more distant.

In the first half of 2003, the share of Brazilian exports in Argentina's imports climbed to 33 per cent, which the former country disliked. In July, serious symptoms of disagreement between the two countries became apparent. Cries for protectionism became increasingly frequent in Argentina. On 6th July 2004, the eve before the Puerto Iguaçu Summit meeting, Argentina announced barriers to stoves, refrigerators and washing machine imports originating from Brazil and subsequently proposed the adoption of asymmetries in the automobile trade.

In addition to the protectionist tendency that periodically devastates the region (and was clear in the barriers introduced by Argentina in 2004), integration difficulties also derive from the two countries' bipolar character. Populist and neo-liberal administrations regaled themselves in fiscal indiscipline and the growth of the State. But since 2004, trade within Mercosur improved relative to previous years. A variety of factors contributed to a less tense atmosphere and fewer pressures from trade conflicts including the member nations' high economic growth rates and the expanded Brazilian investments in the region. These factors favored the growth of regional trade. Thus, until June 2008, trade growth within the block reduced the conflicts.

Asymmetries

Brazil represents between 70-80 per cent of the territory, population, GDP and foreign trade of the four countries and is seen as the major beneficiary of the agreement. Since 2003, Brazilian exports to its Mercosur neighbours have been growing at a faster rate than its imports from these same countries. Between 2003 and 2007, exports from Brazil to Argentina grew by 35 per cent (compared to 23 per cent from Argentina to Brazil); 23 per cent from Brazil to Paraguay (against 7 per cent from Paraguay to Brazil); and 33 per cent from Brazil to Uruguay (against 11 per cent from Uruguay to Brazil). The subsequent growth of Brazil's trade surplus with each of its Mercosur partners is seen as a summary index of the economic asymmetries present in the scope of the block. For Uruguay and Paraguay, the deficits with Brazil serve as proof that Mercosur grants them few benefits. Argentina fears that the increasing penetration of Brazilian manufactured goods will threaten its own manufacturing sector.

The empirical evidence seems to indicate that the asymmetries Brazil's partners claim to find are as real as the protectionist measures adopted by Argentina. Moncarz, Olarreaga and Vaillant (2009) present evidence consistent with the hypothesis that Brazil has achieved industrial objectives at the cost of its Mercosur partners. Preferences approved for Brazilian exporters have led to an increase in the export of relatively sophisticated goods from Brazil to Argentina, Paraguay and Uruguay, and from a manufacturing sector in which Brazil wields no comparative advantage on a global scale. The three other member nations have paid the cost of diverted trade by replacing more efficient manufacturers with Brazilian imports, thereby subsidizing Brazil's industry. Furthermore, Brazil has enjoyed trade creation because it has increased its imports of goods from Argentina, Paraguay and Uruguay, which are actually globally competitive.

The strong acceleration of Brazil's total imports in 2007 and the first half of 2008 reduced the country's trade surplus, but not in relation to its Mercosur partners. The global financial crisis allows projecting the worsening of trade conflicts among the partners.

International Agreements

The external Mercosur schedule has presented scant progress, despite the various negotiation fronts that the block opened over the past few years. In addition to an international atmosphere that is becoming ever more unfavorable to trade liberalization movements, the block is mired with increasing difficulties of convergence of interests among its members as regards international integration projects. In 2008, Uruguay continued to plead for authorization to progress with bilateral negotiations independent of Mercosur, Argentina was unwilling to engage in new trade liberation movements, and Brazil concentrated its efforts in obtaining results at the Doha Round, garnering criticism from some business segments.

Despite the various initiatives in progress, the signing of a free trade agreement with Israel, in 2007, was the only progress recorded. Negotiations for an agreement of fixed preferences between Mercosur and the South African Customs Unions ended – without the

agreement being signed. The future of the WTO Doha Round – the top priority of the block's trade schedule in recent years – remains uncertain.

Other regional or bilateral negotiation fronts – with the EU, the Cooperation Council for the Arab States of the Gulf, India, Morocco, Egypt, Pakistan or Mexico – showed no progress. In addition to these, two new negotiation fronts for free trade agreements were begun as the result of the last Mercosur Summit: one with Jordan and the other with Turkey.

In South America region, the constitution of the Union of South American Nations (UNASUL) in May of 2008 was announced by the governments as an important step in the regional integration project. The UNASUL Constitutive Treaty is very ambitious in terms of thematic schedule, but vague as regards trade and economic integration. In the scope of ALADI, discussions for the creation of a Free Trade Area are met by resistance of various orders from the majority of its members.

Faced with the international context and the evolution of domestic macroeconomic outlooks, the Mercosur countries have been adopting diverging trade policy strategies. These differences, which were already arising in the reiterated requests from Uruguay to negotiate separate bilateral agreements with countries outside the block, also became very apparent in the WTO Mini-Ministerial Meeting held in Geneva, in July 2008, when Brazil and Argentina took conflicting positions.

Increased South American integration faces difficulties due to diverging trends in the region's countries' economic models and international insertion strategies. The collapse of the Doha Round negotiations, a central subject of the block's agenda, raises further questions regarding the need for progress in regional or bilateral agreements. Moreover, Mercosur is having trouble navigating the world of bilateral agreements.

The future

Protectionist pressures in world trade tend to increase with the failure of WTO understandings. One protectionist trend that has already manifested itself in international trade is the introduction of technical and sanitary standards and regulations for products and manufacturing processes. These trends, especially those relating to environmental issues, appear to be linked to the trade in agricultural and agroindustrial products. These measures have relevant impacts on Mercosur's trade interests, which are strongly focused on products made from natural resources.

Integration would assist progress with supranational institutions playing roles that used to belong to the sovereign governments of each country, as in the European process of integration. However, in the case of Mercosur, the disproportional power wielded by Brazil within the block makes the installation of these institutions difficult. Furthermore, Brazil and Argentina distrust supranational institutions. In the absence of organised support from civil society in favour of the integration or of a supranational structure in place to protect the integration during lean times, any threat can serve as motivation for one of the countries to threaten to abandon its commitments.

After a lifespan currently measuring 18 years, the integration project is still riddled with contradictions. A variety of products remain under special regimes; the list of common external tariff exceptions undergoes revisions dictated by passing shocks; import tariffs are charged on products from outside the block whenever a product is re-exported within the block.

Without common objectives, the agreement is unlikely to ever arrive at a successful conclusion. Brazil sees Mercosur as a strategic platform to increase its international stature. The long term politico-economic project would be a way of making the country more attractive to direct investment, of not being left out of the international political process, and of increasing its bargaining power in negotiations with the US and the EU. Argentina, on the other hand, is concerned with short-term crises. Without common goals, Mercosur and South American integration are destined to go nowhere.

IV. CONCLUSION

Analysis of the relative importance of different trade partners of South America's countries show that during the last 15 years the growth rate of China's imports from the world has been more important for the region's growth rate of exports than the growth rate of total imports of the United States and of the Euro Zone. In the period from 1980 to 2007, changes in the growth rate of Chinese imports account for 30 to 74 per cent of changes in the growth rate of exports of South-American countries. The growth rate of US imports, on average, accounted for less than 10 per cent of the change in the growth rate of exports in each country of the region. The magnitude of the impact of the growth rate of Brazilian imports on the growth rate of exports in the region was comparable to that of the United States. Although in comparison with the Euro Zone, Brazil is twice as relevant to regional trade dynamics, she is less important for the region's growth of exports than China (except in the case of Uruguay).

The growing importance of China as trade partner has confirmed the region vocation as an exporter of primary products. In the beginning of 2009, China became Brazil's most important trade partner. Even though Brazilian exports are the most diversified in the region, 85 per cent of Brazilian exports to China consist of primary products and natural resources based manufactures.

The findings of this paper include a positive relationship between growth and an improvement in terms of trade. Results obtained by use of the VAR approach are consistent with the hypothesis that the volatility of terms of trade not only implies swings in government revenues of South American countries but also cause uncertainty and, thus, reduce investment. Such volatility could help explain why South America's economic performance is less impressive than that observed in Asia.

Despite volatility of its terms of trade, and thus of export and government revenues, it would still be true, that if spent wisely, revenues from commodities can be a source of wealth and even innovation. But, if spent poorly, they lead to fiscal imbalances and politics rife with corruption and clientelism. South America provides examples of both positive and negative experiences related to the use of its natural wealth. Chile is an example of a country that broke the deadly cycles that result from the wild swings in commodity prices and terms of trade. Venezuela represents the other opposite extreme.

Cumulative terms of trade gains from 2003 through 2008 were large. They varied from 14 per cent in Brazil to 53 per cent in Chile and 129 per cent in Venezuela, and led to cumulative trade surpluses. The drop in commodity prices and the global recession drove South American exports sharply lower at the end of 2008. But this time, many countries in the region seem to be reacting differently from what used to be the case in previous external shocks.

One of the reasons resides in strong initial conditions which provided more policy flexibility compared to the past. When the crisis hit, foreign reserves were at record highs, external debt at record lows, and fiscal accounts in better shape than during previous crisis. The public sector (in some countries of the region, such as Brazil) is now a net external creditor. This had happened because, since 2003, government debt declined in part thanks to rapidly increasing commodity prices and appreciating real exchange rates, but also to more sustainable fiscal policies.

These strong initial conditions helped avoid the need of increasing interest rates to control capital flight as used to be necessary in the past to respond to a sudden stop in capital flows. In many countries of the region, while currency depreciation may keep some components of the cost of living high, the pass-through is being overwhelmed by the drop in commodity prices. Central banks will be able to meet inflation targets in 2009. Contrary to previous crisis episodes, central banks now have room to cut interest rates in response to the external shock in Chile, Brazil and Peru.

Nonetheless, South American governments (with the exception of Chile) continued to under-save between 2003 and 2008. Therefore, fiscal policy has remained pro-cyclical, thus weakening the ability to protect the poor and maintain infrastructure investments in 2009 and beyond. Financing and institutional constraints to more counter-cyclical fiscal policies still remain in most countries of the region. They are lowest in Chile where natural resources are not a curse any longer because, by embracing a counter-cyclical fiscal policy, it turned itself into a clear economic success. Countries, such as Argentina, Ecuador and Venezuela, with revenues linked to commodity exports and lacking Chile's prudence will face the biggest challenge in 2009 with the deterioration of their fiscal accounts.

Signs of recovery in 2009 are related to China's growing importance in the region. In Brazil, for instance, while exports have dropped significantly since the third quarter of 2008, exports to China, after a sharp adjustment late in 2008, have rebounded strongly, in contrast to exports to the rest of the world. Whereas exports to China represented about 10 per cent of exports in the 12-month period between April 2008 and April 2009, they account for more than one-third of the increase in exports observed in the same period, as Chinese imports appear to be recovering from the slump of the last quarter of 2008.

The analysis of previous sessions allows some tentative answers to questions posed in this paper. Despite her diplomatic efforts, Brazil has not succeeded in promoting South America's integration. Her ambition in transforming Mercosur into a common market that would encompass all South American countries faces major obstacles. The main challenge resides in the fact that all the countries of the region have strong comparative advantages in producing commodities and agricultural goods. This limits the gains from trade among them, as observed by OECD (2008). Despite the political will of the four member countries, business cycles, different exchange systems and electoral processes impose perennial difficulties to the negotiations. Mercosur's high common external tariffs cause trade diversion detrimental to the smaller countries. And for the time being, Brazil's aspirations as a regional and international leader pale in comparison with the growing importance of China in the region.

ANNEX

Annex I: Statistical Appendix

Table 7. Trade Specialisation South American Countries, 2007 (Per cent)

	Brazil		Argentina		Bolivia		Chile		Colombia	
	Exports	Imports	Exports	Imports	Exports	Imports	Exports	Imports	Exports	Imports
Primary Products and Natural Resources Intensive Manufactures	54.19	37.54	69.09	21.22	88.06	28.42	90.32	41.13	64.51	27.37
Low Technology Intensive Manufactures	9.15	7.12	5.77	10.97	4.90	15.86	1.41	12.99	11.35	11.93
Medium Technology Intensive Manufactures	26.44	32.84	19.40	46.10	1.92	44.67	4.84	33.22	16.95	39.02
High Technology Intensive Manufactures	7.66	21.98	2.37	19.70	2.06	9.66	0.35	11.93	2.39	20.22
Others	2.56	0.52	3.37	2.01	3.08	1.42	3.08	0.73	4.80	1.46
Total	100.00	100.00	100.00	100.00	100.00	100.00	100.00	100.00	100.00	100.00
	Ecuador		Paraguay		Peru		Uruguay		Venezuela	
	Exports	Imports	Exports	Imports	Exports	Imports	Exports	Imports	Exports	Imports
Primary Products and Natural Resources Intensive Manufactures	92.66	36.81	85.35	25.68	74.54	37.72	70.97	43.06	95.50	16.45
Low Technology Intensive Manufactures	2.37	11.89	9.50	14.73	8.05	11.87	18.22	13.34	1.02	9.84
Medium Technology Intensive Manufactures	3.69	35.80	2.60	34.55	1.83	35.76	7.49	29.32	3.30	36.40
High Technology Intensive Manufactures	0.64	13.32	1.51	24.70	0.19	11.11	1.70	10.83	0.13	16.59
Others	0.64	2.18	1.04	0.34	15.39	3.54	1.62	3.45	0.05	20.72
Total	100.00	100.00	100.00	100.00	100.00	100.00	100.00	100.00	100.00	100.00

Source: UN COMTRADE and ECLAC. Sistema Interactivo Gráfico de Datos de Comercio Internacional (SIGCI); authors' calculation.

Table 8. Herfindahl-Hirschman Index (HHI) – Concentration by Product

Country	2001	2005	
Argentina	0.0515	0.0493	
Bolivia	0.0822	0.1605	
Brazil	0.0256	0.0330	
Chile	0.1094	0.1653	
Colombia	0.0902	0.0936	
Ecuador	0.2283	0.3782	
Paraguay	0.1639	0.1660	
Peru	0.0977	0.1237	
Uruguay	0.0571	0.0829	
Venezuela	0.6723	0.7760	
Memo items ¹ :	1970	2000	
Total Sample (56)	0.203	0.123	
South America (10)	0.354	0.204	
North America (3)	0.073	0.070	
European Union (14)	0.076	0.063	
East Asia (9)	0.151	0.108	

10 South American Countries and Selected Regions

Source: OECD (2008), and Bebczuk and Berrettoni (2006)

Notes: 1 Number of countries in parentheses as in Bebczuk and Berrettoni (2006)

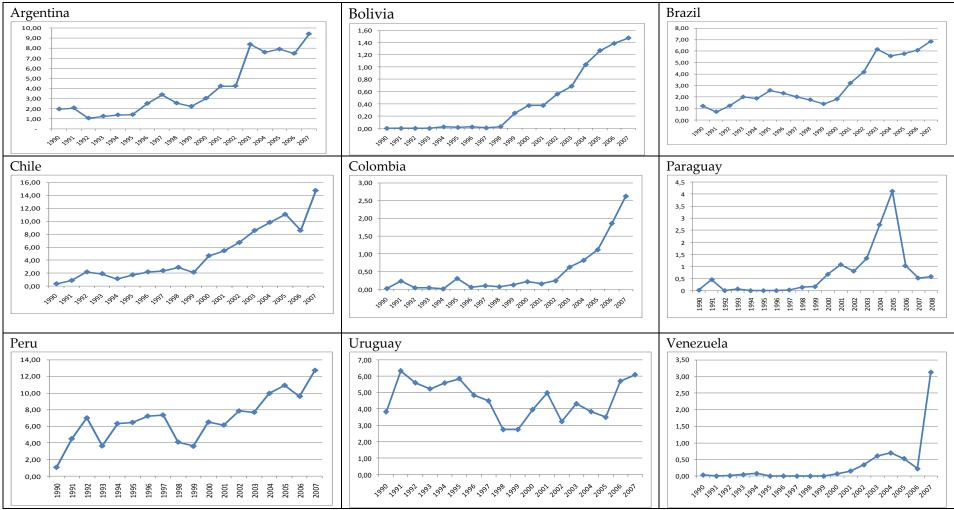


Figure 5. Share of Exports to China in Total South-American Exports. Ten Countries, 1990-2007. (Percent)

Source: IMF. Directions of Trade Statistics on line. Prepared by the authors.

Note: Ecuador is not reported for convenience since its exports to China are almost nil in the relevant period. Surprisingly, in 2008, Ecuador exports to China were about 4 per cent of total exports.

Annex II: Data and Method

Data	Description	Source				
GDP Growth	Gross Domestic Product Growth (% annual)	World Bank. World Development Indicators on line				
Exports (US\$ mi)	Exports (f.o.b.) of a country to the world by partners in US\$ mi, series code 21370.DZF	IMF. Direction of Trade Statistics on line				
Imports (US\$ mi)	Imports (c.i.f.) from a country from the world by partners in US\$ mi, series code 61271.DZF	IMF. Direction of Trade Statistics on line				
Trade Specialisation	Exports and Imports by factor- intensiveness as follows: Primary Products and Natural resources-intensive Manufactures; Low Technology Intensive Manufactures; Medium Technology Intensive Manufactures; and High Technology Intensive Manufactures	UN COMTRADE and ECLAC. Sistema Interactivo Gráfico de Datos de Comercio Internacional (SIGCI).				
Terms of Trade	Terms of trade index for goods (fob) measured by export price divided by import price, index number 2000 = 100	ECLAC. Statistical Yearbook for Latin American and the Caribbean.				
Commodity Price Index	All commodities index, index number 2000 = 100 series code 00176ACDZF					
Real Effective Exchange Rate	Based in relative CPI, index number 2000 = 100 series code 228.RECZF					

Table 9. Data Description and Source

Methodology

The paper uses the VAR (Vector Autoregressive) approach for forecasting systems of interrelated time series to analyse the dynamic impact of random disturbances on the system of variables. According to Enders (2004: 291), "A VAR can be quite helpful in examining the relationship among a set of economic variables. Moreover, the resulting estimates can be used for forecasting purposes". Consider a first-order VAR system as the following: $\mathbf{X}_t = \mathbf{A}_0 + \mathbf{A}\mathbf{X}_{t-1} + \mathbf{\varepsilon}_t$, where \mathbf{X}_t is the set of all variables (all variables are endogenous), and $\mathbf{\varepsilon}_t$ is a white-noise disturbance term matrix. The VAR is used to derive variance decompositions and impulse response functions.

Because of the presence of a unit root in each of the variables, and the absence of cointegration among the variables, the VAR model is estimated in first difference. Akaike's Information Criterion (AIC) is used to determine the lag length for the VAR model. The maximum lag length considered is 5 years. The AIC is not applied blindly. The residuals from each VAR equation are required to be white noise. Q-statistics are used to determine if the residuals are White noise. The AIC and Q-statistics point to a lag length of only one year. Because policy recommendations derived from VARs can be quite sensitive to the chosen lag length, VARs are also estimated with 2-, 3-, 4- and 5-year lags.

The above calculations require orthogonalizing the VAR. There are several ways to do this. Bernanke (1986) and Blanchard and Quah (1989), among others, recommend that structural models be estimated using the residuals from various VAR equations. The restrictions in these structural models are used to produce the orthogonal residuals necessary for the variance decompositions and impulse response functions.

The main results of this paper depend rely on variance decompositions and impulse response functions⁹. The variance decomposition provides a different method of depicting the system's dynamics. It decomposes the variation of an endogenous variable into the component shocks to the VAR's endogenous variables. Variance decomposition provides information on the relative importance of each random innovation to the variables in the VAR. In other words, it indicates how much of the dependent variables' movement is due to their own shocks, versus shocks to the other variables. As the ranking of the variables is important in the decomposition, we applied different ordering and the sensibility of the results was considered.

In the first system, to deal with export dynamics in South America, we run VARs with export growth rates of one of the region's countries and the total import growth rates in Brazil, Euro Area, United States, and China.

⁹ Results for the impulse response functions are not reported for convenience. All of them are in line with expected results and are available upon request.

For the analysis in section B, we next estimate VARs including the following variables: [GDPgrowth, X], where X can be commodity price index, terms of trade, or real effective exchange rate, and then decompose GDP growth into variables X.

Due to the problems associated with structural VARs, this study uses a Cholesky decomposition to produce the orthogonal residuals necessary to compute variance decompositions and impulse response functions. The Cholesky decomposition requires that variables in the VAR be ordered in a particular fashion. Because of cross-equation residual correlation, when a higher-ranking variable changes, then all lower-ranked variables are assumed to change. The extent of the change depends on the degree of the residual correlation. The ranking used in this study in the first VAR system is as follows: exports growth in a country of interest; import growth rates in Brazil, except for the case of the Brazil analysis, which included the remaining South American countries' imports growth; North American; European; and Chinese import growth rates, respectively. In the second VAR system the order is GDP growth, followed by a price variable (commodity price index, real effective exchange rate, or terms of trade).

Impulse response functions offer a slightly different method for examining VAR system dynamics, mainly because this analytical tool traces out the responsiveness of the dependent variables in the VAR to shocks to each of the variables. We therefore supplement our decomposition analysis with impulse response functions to check the power and the signal of the shocks to each variable to our variable of interest.

REFERENCES

- AGÉNOR, P-R. (2004), "The economics of adjustment and growth". Second Edition. Cambridge, Harvard University Press.
- ASTORGA, P. (2009), "A Century of Economic Growth in Latin America." Journal of Development Economics. Accepted manuscript.
- BEBCZUK, R. and N. D. BERRETTONI (2006), "Explaining export diversification: an empirical analysis". Universidad Nacional de la Plata. (Unpublished manuscript).
- BERNANKE, B. (1986), "Alternative explanations of the money-income correlation". *Carnegie-Rochester Conference Series on Public Policy*, v. 25, Amsterdam: North-Holland, pp. 49-100.
- BLANCHARD, O. and D. QUAH (1989), "The Dynamic Effects of Aggregate Demand and Supply Disturbances," *American Economic Review*, v. 79.
- BLATTMAN, C. J. HWANG and J. G. WILLIAMSON (2007), "Winners and losers in the commodity lottery: The impact of terms of trade growth and volatility in the Periphery 1870-1939." *Journal of Development Economics*, v.82, pp. 156-179.
- CALDERÓN C. and P. FAJNZYLBER (2009), "How Much Room Does Latin America and the Caribbean Have for Implementing Counter-cyclical Fiscal Policies" The World Bank. Washington DC.
- CARDOSO, E. (2008), "Between Past and Future: Lessons from Brazil, Chile, Costa Rica and Dominican Republic". Paper prepared for the "Country Role Models for Development Success" Conference, UNU-WIDER, Helsinki.
- DIAMOND J. (2005) "Collapse How Societies Choose to Fail or Succeed". New York, NY: Viking.
- DUNNING T. (2008), "Comments." Economia. 8 (1): 39 44.
- ECLAC (2009), Statistical Yearbook for Latin American and the Caribbean. Santiago de Chile. http://www.eclac.cl/estadisticas/. Accessed in May 2009.
- ENDERS, W. (2004), Applied Econometric Time Series. Willey.
- HUMPHREYS. M., J. SACHS and J. STIGLITZ (2007), Editors. "Escaping the resource Curse" Columbia University Press. New York.
- IADB (2008), "All that glitters may not be gold: assessing Latin America's recent macroeconomic performance". Research Department, IADB. Washington D.C.
- IMF (2009), "Direction of Trade Statistics on line". Washington, D.C. http://www.imfstatistics.org/dot/. Accessed in May 2009.
- JANSEN, M., C. LENNON and R. PIERMARTINI (2009), "Exposure to External Country Specific Shocks and Income Volatility." CEPR Discussion Paper 7123.

KENNEDY, P. (2003), A Guide to Econometrics. Fifth Edition. Cambridge, The MIT Press.

- KOHLI, A. (2004) "State-Directed Development Political Power and Industrialization in the Global Periphery". Cambridge: Cambridge University Press.
- LEAMER, E., H. MAUL, S. RODRIGUEZ and P. SCHOTT (1999), "Does Natural Resource Abundance Increase Latin American Income Inequality?" *Journal of development Economics*. 59: 3-42.
- LEDERMAN, D. and W. MALONEY (2008), "In search of the Missing Resource Curse." *Economia*. 8 (1): 1-39.
- LEDERMAN, D., M. OLARREAGA and G. PERRY (2009), Editors. "China's and India's Challenge to Latin America: Opportunity or Threat?" World Bank: Latin American Development Forums. Washington, D.C.
- LOAYZA, N. P. FAJNZYLBER and C. CALDERÓN (2005), "Economic Growth in Latin America and the Caribbean: Stylized Facts, Explanations, and Forecasts", World Bank. Washington DC.
- MANZANO, O. and R. RIGOBON (2007), "Resource Course or Debt Overhang?" In *Natural Resources: Neiher Curse nor Destiny*, Daniel Lederman and William Maloney, editors. Stanford University Press.
- MONCARZ, P., M. OLARREAGA and M. VAILLANT (2009), "Regionalism as Industrial Policy in Developing Countries." Unpublished Manuscript. Universidad de la Republica. Montevideo.
- OECD (2008). Globalisation and Emerging Economies: Brazil, Russia, India, Indonesia, China and South Africa. ISBN-978-92-64-04480-70. OECD.
- PAUS, E. (2009), "The Rise of China: Implications for Latin American Development." Development Policy Review. 27 (4). Pp. 419-456.
- PRICHETT, L. and M. WOOLCOCK (2004), "Solutions when the Solution is the Problem: Arraying the Disarray in Development." *World Development*. 32 (2). Pp. 191-212.

SACHS, J. and A. WARNER (2001), "The curse of natural Resources". *European Economic Review*. 45: 827-838.

SALA-I-MARTIN, X. and A. SUBRAMANIAN (2003), "Addressing the Natural Resource Curse: An Illustration from Nigeria." *NBER Working Paper* No. 9804. Cambridge.

SHELTON, C. (2008), "Comments." Economia. 8 (1): 39 - 44.

TOYNBEE, A.J. (1946), "A Study of History". Oxford University Press. Oxford.

- UN COMTRADE/ECLAC (2009). Sistema Interactivo Gráfico de Datos de Comercio Internacional (SIGCI). http://www.eclac.org/comercio/SIGCI/. Accessed in May 2009.
- WOODRIDGE, J. (2002), Econometric Analysis of Cross-Section and Panel Data. Cambridge, The MIT Press.
- WORLD BANK (2009). World Development Indicators on line. Washington, D.C. http://publications.worldbank.org/WDI/. Access in May 2009.

WORLD BANK (2009). World Development Report 2009. Washington, D.C.

OECD Development Centre Working Paper No. 289

DEV/DOC(2010)6

OTHER TITLES IN THE SERIES/ AUTRES TITRES DANS LA SÉRIE

The former series known as "Technical Papers" and "Webdocs" merged in November 2003 into "Development Centre Working Papers". In the new series, former Webdocs 1-17 follow former Technical Papers 1-212 as Working Papers 213-229.

All these documents may be downloaded from:

http://www.oecd.org/dev/wp or obtained via e-mail (dev.contact@oecd.org).

Working Paper No.1, Macroeconomic Adjustment and Income Distribution: A Macro-Micro Simulation Model, by François Bourguignon, William H. Branson and Jaime de Melo, March 1989.

Working Paper No. 2, International Interactions in Food and Agricultural Policies: The Effect of Alternative Policies, by Joachim Zietz and Alberto Valdés, April, 1989.

Working Paper No. 3, The Impact of Budget Retrenchment on Income Distribution in Indonesia: A Social Accounting Matrix Application, by Steven Keuning and Erik Thorbecke, June 1989.

Working Paper No. 3a, Statistical Annex: The Impact of Budget Retrenchment, June 1989.

Document de travail No. 4, Le Rééquilibrage entre le secteur public et le secteur privé : le cas du Mexique, par C.-A. Michalet, juin 1989.

Working Paper No. 5, Rebalancing the Public and Private Sectors: The Case of Malaysia, by R. Leeds, July 1989.

Working Paper No. 6, Efficiency, Welfare Effects, and Political Feasibility of Alternative Antipoverty and Adjustment Programs, by Alain de Janvry and Elisabeth Sadoulet, December 1989.

Document de travail No. 7, Ajustement et distribution des revenus : application d'un modèle macro-micro au Maroc, par Christian Morrisson, avec la collaboration de Sylvie Lambert et Akiko Suwa, décembre 1989.

Working Paper No. 8, Emerging Maize Biotechnologies and their Potential Impact, by W. Burt Sundquist, December 1989.

Document de travail No. 9, Analyse des variables socio-culturelles et de l'ajustement en Côte d'Ivoire, par W. Weekes-Vagliani, janvier 1990. Working Paper No. 10, A Financial Computable General Equilibrium Model for the Analysis of Ecuador's Stabilization Programs, by André Fargeix and Elisabeth Sadoulet, February 1990.

Working Paper No. 11, Macroeconomic Aspects, Foreign Flows and Domestic Savings Performance in Developing Countries: A "State of The Art" Report, by Anand Chandavarkar, February 1990.

Working Paper No. 12, Tax Revenue Implications of the Real Exchange Rate: Econometric Evidence from Korea and Mexico, by Viriginia Fierro and Helmut Reisen, February 1990.

Working Paper No. 13, Agricultural Growth and Economic Development: The Case of Pakistan, by Naved Hamid and Wouter Tims, April 1990.

Working Paper No. 14, Rebalancing the Public and Private Sectors in Developing Countries: The Case of Ghana, by H. Akuoko-Frimpong, June 1990.

Working Paper No. 15, Agriculture and the Economic Cycle: An Economic and Econometric Analysis with Special Reference to Brazil, by Florence Contré and Ian Goldin, June 1990.

Working Paper No. 16, Comparative Advantage: Theory and Application to Developing Country Agriculture, by Ian Goldin, June 1990.

Working Paper No. 17, Biotechnology and Developing Country Agriculture: Maize in Brazil, by Bernardo Sorj and John Wilkinson, Iune 1990.

Working Paper No. 18, Economic Policies and Sectoral Growth: Argentina 1913-1984, by Yair Mundlak, Domingo Cavallo, Roberto Domenech, June 1990.

Working Paper No. 19, Biotechnology and Developing Country Agriculture: Maize In Mexico, by Jaime A. Matus Gardea, Arturo Puente Gonzalez and Cristina Lopez Peralta, June 1990.

Working Paper No. 20, Biotechnology and Developing Country Agriculture: Maize in Thailand, by Suthad Setboonsarng, July 1990. Working Paper No. 21, International Comparisons of Efficiency in Agricultural Production, by Guillermo Flichmann, July 1990.

South America for the Chinese: A Trade-Based Analysis

```
DEV/DOC(2010)6
```

Working Paper No. 22, Unemployment in Developing Countries: New Light on an Old Problem, by David Turnham and Denizhan Eröcal, July 1990.

Working Paper No. 23, Optimal Currency Composition of Foreign Debt: the Case of Five Developing Countries, by Pier Giorgio Gawronski, August 1990.

Working Paper No. 24, From Globalization to Regionalization: the Mexican Case, by Wilson Peres Núñez, August 1990.

Working Paper No. 25, Electronics and Development in Venezuela: A User-Oriented Strategy and its Policy Implications, by Carlota Perez, October 1990.

Working Paper No. 26, The Legal Protection of Software: Implications for Latecomer Strategies in Newly Industrialising Economies (NIEs) and Middle-Income Economies (MIEs), by Carlos Maria Correa, October 1990.

Working Paper No. 27, Specialisation, Technical Change and Competitiveness in the Brazilian Electronics Industry, by Claudio R. Frischtak, October 1990.

Working Paper No. 28, Internationalization Strategies of Japanese Electronics Companies: Implications for Asian Newly Industrializing Economies (NIEs), by Bundo Yamada, October 1990.

Working Paper No. 29, The Status and an Evaluation of the Electronics Industry in Taiwan, by Gee San, October 1990.

Working Paper No. 30, The Indian Electronics Industry: Current Status, Perspectives and Policy Options, by Ghayur Alam, October 1990.

Working Paper No. 31, Comparative Advantage in Agriculture in Ghana, by James Pickett and E. Shaeeldin, October 1990.

Working Paper No. 32, Debt Overhang, Liquidity Constraints and Adjustment Incentives, by Bert Hofman and Helmut Reisen, October 1990.

Working Paper No. 34, *Biotechnology and Developing Country Agriculture: Maize in Indonesia*, by Hidjat Nataatmadja *et al.*, January 1991. Working Paper No. 35, *Changing Comparative Advantage in Thai Agriculture*, by Ammar Siamwalla, Suthad Setboonsarng and Prasong Werakarnjanapongs, March 1991.

Working Paper No. 36, Capital Flows and the External Financing of Turkey's Imports, by Ziya Önis and Süleyman Özmucur, July 1991.

Working Paper No. 37, The External Financing of Indonesia's Imports, by Glenn P. Jenkins and Henry B.F. Lim, July 1991.

Working Paper No. 38, Long-term Capital Reflow under Macroeconomic Stabilization in Latin America, by Beatriz Armendariz de Aghion, July 1991.

Working Paper No. 39, Buybacks of LDC Debt and the Scope for Forgiveness, by Beatriz Armendariz de Aghion, July 1991.

Working Paper No. 40, Measuring and Modelling Non-Tariff Distortions with Special Reference to Trade in Agricultural Commodities, by Peter J. Lloyd, July 1991.

Working Paper No. 41, The Changing Nature of IMF Conditionality, by Jacques J. Polak, August 1991.

Working Paper No. 42, *Time-Varying Estimates on the Openness of the Capital Account in Korea and Taiwan*, by Helmut Reisen and Hélène Yèches, August 1991.

Working Paper No. 43, Toward a Concept of Development Agreements, by F. Gerard Adams, August 1991.

Document de travail No. 44, Le Partage du fardeau entre les créanciers de pays débiteurs défaillants, par Jean-Claude Berthélemy et Ann Vourc'h, septembre 1991.

Working Paper No. 45, The External Financing of Thailand's Imports, by Supote Chunanunthathum, October 1991.

Working Paper No. 46, *The External Financing of Brazilian Imports*, by Enrico Colombatto, with Elisa Luciano, Luca Gargiulo, Pietro Garibaldi and Giuseppe Russo, October 1991.

Working Paper No. 47, Scenarios for the World Trading System and their Implications for Developing Countries, by Robert Z. Lawrence, November 1991.

Working Paper No. 48, Trade Policies in a Global Context: Technical Specifications of the Rural/Urban-North/South (RUNS) Applied General Equilibrium Model, by Jean-Marc Burniaux and Dominique van der Mensbrugghe, November 1991.

Working Paper No. 49, Macro-Micro Linkages: Structural Adjustment and Fertilizer Policy in Sub-Saharan Africa, by Jean-Marc Fontaine with the collaboration of Alice Sindzingre, December 1991.

Working Paper No. 50, Aggregation by Industry in General Equilibrium Models with International Trade, by Peter J. Lloyd, December 1991.

Working Paper No. 51, Policy and Entrepreneurial Responses to the Montreal Protocol: Some Evidence from the Dynamic Asian Economies, by David C. O'Connor, December 1991.

Working Paper No. 52, On the Pricing of LDC Debt: an Analysis Based on Historical Evidence from Latin America, by Beatriz Armendariz de Aghion, February 1992.

Working Paper No. 53, *Economic Regionalisation and Intra-Industry Trade: Pacific-Asian Perspectives*, by Kiichiro Fukasaku, February 1992.

Working Paper No. 54, Debt Conversions in Yugoslavia, by Mojmir Mrak, February 1992.

Working Paper No. 55, Evaluation of Nigeria's Debt-Relief Experience (1985-1990), by N.E. Ogbe, March 1992.

Document de travail No. 56, L'Expérience de l'allégement de la dette du Mali, par Jean-Claude Berthélemy, février 1992.

Working Paper No. 57, Conflict or Indifference: US Multinationals in a World of Regional Trading Blocs, by Louis T. Wells, Jr., March 1992.

Working Paper No. 58, Japan's Rapidly Emerging Strategy Toward Asia, by Edward J. Lincoln, April 1992.

Working Paper No. 59, The Political Economy of Stabilization Programmes in Developing Countries, by Bruno S. Frey and Reiner Eichenberger, April 1992.

Working Paper No. 60, Some Implications of Europe 1992 for Developing Countries, by Sheila Page, April 1992.

OECD Development Centre Working Paper No. 289

DEV/DOC(2010)6

Working Paper No. 61, Taiwanese Corporations in Globalisation and Regionalisation, by Gee San, April 1992.

Working Paper No. 62, Lessons from the Family Planning Experience for Community-Based Environmental Education, by Winifred Weekes-Vagliani, April 1992.

Working Paper No. 63, Mexican Agriculture in the Free Trade Agreement: Transition Problems in Economic Reform, by Santiago Levy and Sweder van Wijnbergen, May 1992.

Working Paper No. 64, Offensive and Defensive Responses by European Multinationals to a World of Trade Blocs, by John M. Stopford, May 1992.

Working Paper No. 65, Economic Integration in the Pacific Region, by Richard Drobnick, May 1992.

Working Paper No. 66, Latin America in a Changing Global Environment, by Winston Fritsch, May 1992.

Working Paper No. 67, An Assessment of the Brady Plan Agreements, by Jean-Claude Berthélemy and Robert Lensink, May 1992.

Working Paper No. 68, The Impact of Economic Reform on the Performance of the Seed Sector in Eastern and Southern Africa, by Elizabeth Cromwell, June 1992.

Working Paper No. 69, Impact of Structural Adjustment and Adoption of Technology on Competitiveness of Major Cocoa Producing Countries, by Emily M. Bloomfield and R. Antony Lass, June 1992.

Working Paper No. 70, Structural Adjustment and Moroccan Agriculture: an Assessment of the Reforms in the Sugar and Cereal Sectors, by Jonathan Kydd and Sophie Thoyer, June 1992.

Document de travail No. 71, L'Allégement de la dette au Club de Paris : les évolutions récentes en perspective, par Ann Vourc'h, juin 1992.

Working Paper No. 72, Biotechnology and the Changing Public/Private Sector Balance: Developments in Rice and Cocoa, by Carliene Brenner, July 1992.

Working Paper No. 73, Namibian Agriculture: Policies and Prospects, by Walter Elkan, Peter Amutenya, Jochbeth Andima, Robin Sherbourne and Eline van der Linden, July 1992.

Working Paper No. 74, Agriculture and the Policy Environment: Zambia and Zimbabwe, by Doris J. Jansen and Andrew Rukovo, July 1992.

Working Paper No. 75, Agricultural Productivity and Economic Policies: Concepts and Measurements, by Yair Mundlak, August 1992.

Working Paper No. 76, Structural Adjustment and the Institutional Dimensions of Agricultural Research and Development in Brazil: Soybeans, Wheat and Sugar Cane, by John Wilkinson and Bernardo Sorj, August 1992.

Working Paper No. 77, *The Impact of Laws and Regulations on Micro and Small Enterprises in Niger and Swaziland*, by Isabelle Journard, Carl Liedholm and Donald Mead, September 1992.

Working Paper No. 78, Co-Financing Transactions between Multilateral Institutions and International Banks, by Michel Bouchet and Amit Ghose, October 1992.

Document de travail No. 79, Allégement de la dette et croissance : le cas mexicain, par Jean-Claude Berthélemy et Ann Vourc'h, octobre 1992.

Document de travail No. 80, Le Secteur informel en Tunisie : cadre réglementaire et pratique courante, par Abderrahman Ben Zakour et Farouk Kria, novembre 1992.

Working Paper No. 81, Small-Scale Industries and Institutional Framework in Thailand, by Naruemol Bunjongjit and Xavier Oudin, November 1992.

Working Paper No. 81a, Statistical Annex: Small-Scale Industries and Institutional Framework in Thailand, by Naruemol Bunjongjit and Xavier Oudin, November 1992.

Document de travail No. 82, L'Expérience de l'allégement de la dette du Niger, par Ann Vourc'h et Maina Boukar Moussa, novembre 1992.

Working Paper No. 83, Stabilization and Structural Adjustment in Indonesia: an Intertemporal General Equilibrium Analysis, by David Roland-Holst, November 1992.

Working Paper No. 84, *Striving for International Competitiveness: Lessons from Electronics for Developing Countries*, by Jan Maarten de Vet, March 1993.

Document de travail No. 85, *Micro-entreprises et cadre institutionnel en Algérie*, par Hocine Benissad, mars 1993.

Working Paper No. 86, Informal Sector and Regulations in Ecuador and Jamaica, by Emilio Klein and Victor E. Tokman, August 1993.

Working Paper No. 87, Alternative Explanations of the Trade-Output Correlation in the East Asian Economies, by Colin I. Bradford Jr. and Naomi Chakwin, August 1993.

Document de travail No. 88, La Faisabilité politique de l'ajustement dans les pays africains, par Christian Morrisson, Jean-Dominique Lafay et Sébastien Dessus, novembre 1993.

Working Paper No. 89, China as a Leading Pacific Economy, by Kiichiro Fukasaku and Mingyuan Wu, November 1993.

Working Paper No. 90, A Detailed Input-Output Table for Morocco, 1990, by Maurizio Bussolo and David Roland-Holst November 1993.

Working Paper No. 91, International Trade and the Transfer of Environmental Costs and Benefits, by Hiro Lee and David Roland-Holst, December 1993.

Working Paper No. 92, Economic Instruments in Environmental Policy: Lessons from the OECD Experience and their Relevance to Developing Economies, by Jean-Philippe Barde, January 1994.

Working Paper No. 93, What Can Developing Countries Learn from OECD Labour Market Programmes and Policies?, by Åsa Sohlman with David Turnham, January 1994.

South America for the Chinese: A Trade-Based Analysis

DEV/DOC(2010)6

Working Paper No. 94, Trade Liberalization and Employment Linkages in the Pacific Basin, by Hiro Lee and David Roland-Holst, February 1994.

Working Paper No. 95, Participatory Development and Gender: Articulating Concepts and Cases, by Winifred Weekes-Vagliani, February 1994.

Document de travail No. 96, Promouvoir la maîtrise locale et régionale du développement : une démarche participative à Madagascar, par Philippe de Rham et Bernard Lecomte, juin 1994.

Working Paper No. 97, The OECD Green Model: an Updated Overview, by Hiro Lee, Joaquim Oliveira-Martins and Dominique van der Mensbrugghe, August 1994.

Working Paper No. 98, Pension Funds, Capital Controls and Macroeconomic Stability, by Helmut Reisen and John Williamson, August 1994.

Working Paper No. 99, Trade and Pollution Linkages: Piecemeal Reform and Optimal Intervention, by John Beghin, David Roland-Holst and Dominique van der Mensbrugghe, October 1994.

Working Paper No. 100, International Initiatives in Biotechnology for Developing Country Agriculture: Promises and Problems, by Carliene Brenner and John Komen, October 1994.

Working Paper No. 101, Input-based Pollution Estimates for Environmental Assessment in Developing Countries, by Sébastien Dessus, David Roland-Holst and Dominique van der Mensbrugghe, October 1994.

Working Paper No. 102, Transitional Problems from Reform to Growth: Safety Nets and Financial Efficiency in the Adjusting Egyptian Economy, by Mahmoud Abdel-Fadil, December 1994.

Working Paper No. 103, Biotechnology and Sustainable Agriculture: Lessons from India, by Ghayur Alam, December 1994.

Working Paper No. 104, Crop Biotechnology and Sustainability: a Case Study of Colombia, by Luis R. Sanint, January 1995.

Working Paper No. 105, Biotechnology and Sustainable Agriculture: the Case of Mexico, by José Luis Solleiro Rebolledo, January 1995.

Working Paper No. 106, Empirical Specifications for a General Equilibrium Analysis of Labor Market Policies and Adjustments, by Andréa Maechler and David Roland-Holst, May 1995.

Document de travail No. 107, Les Migrants, partenaires de la coopération internationale : le cas des Maliens de France, par Christophe Daum, juillet 1995.

Document de travail No. 108, Ouverture et croissance industrielle en Chine : étude empirique sur un échantillon de villes, par Sylvie Démurger, septembre 1995.

Working Paper No. 109, Biotechnology and Sustainable Crop Production in Zimbabwe, by John J. Woodend, December 1995.

Document de travail No. 110, Politiques de l'environnement et libéralisation des échanges au Costa Rica : une vue d'ensemble, par Sébastien Dessus et Maurizio Bussolo, février 1996.

Working Paper No. 111, Grow Now/Clean Later, or the Pursuit of Sustainable Development?, by David O'Connor, March 1996.

Working Paper No. 112, Economic Transition and Trade-Policy Reform: Lessons from China, by Kiichiro Fukasaku and Henri-Bernard Solignac Lecomte, July 1996.

Working Paper No. 113, Chinese Outward Investment in Hong Kong: Trends, Prospects and Policy Implications, by Yun-Wing Sung, July 1996.

Working Paper No. 114, Vertical Intra-industry Trade between China and OECD Countries, by Lisbeth Hellvin, July 1996.

Document de travail No. 115, Le Rôle du capital public dans la croissance des pays en développement au cours des années 80, par Sébastien Dessus et Rémy Herrera, juillet 1996.

Working Paper No. 116, General Equilibrium Modelling of Trade and the Environment, by John Beghin, Sébastien Dessus, David Roland-Holst and Dominique van der Mensbrugghe, September 1996.

Working Paper No. 117, Labour Market Aspects of State Enterprise Reform in Viet Nam, by David O'Connor, September 1996.

Document de travail No. 118, Croissance et compétitivité de l'industrie manufacturière au Sénégal, par Thierry Latreille et Aristomène Varoudakis, octobre 1996.

Working Paper No. 119, Evidence on Trade and Wages in the Developing World, by Donald J. Robbins, December 1996.

Working Paper No. 120, Liberalising Foreign Investments by Pension Funds: Positive and Normative Aspects, by Helmut Reisen, January 1997.

Document de travail No. 121, *Capital Humain, ouverture extérieure et croissance : estimation sur données de panel d'un modèle à coefficients variables*, par Jean-Claude Berthélemy, Sébastien Dessus et Aristomène Varoudakis, janvier 1997.

Working Paper No. 122, Corruption: The Issues, by Andrew W. Goudie and David Stasavage, January 1997.

Working Paper No. 123, Outflows of Capital from China, by David Wall, March 1997.

Working Paper No. 124, Emerging Market Risk and Sovereign Credit Ratings, by Guillermo Larraín, Helmut Reisen and Julia von Maltzan, April 1997.

Working Paper No. 125, Urban Credit Co-operatives in China, by Eric Girardin and Xie Ping, August 1997.

Working Paper No. 126, Fiscal Alternatives of Moving from Unfunded to Funded Pensions, by Robert Holzmann, August 1997.

Working Paper No. 127, Trade Strategies for the Southern Mediterranean, by Peter A. Petri, December 1997.

Working Paper No. 128, The Case of Missing Foreign Investment in the Southern Mediterranean, by Peter A. Petri, December 1997.

Working Paper No. 129, Economic Reform in Egypt in a Changing Global Economy, by Joseph Licari, December 1997.

Working Paper No. 130, Do Funded Pensions Contribute to Higher Aggregate Savings? A Cross-Country Analysis, by Jeanine Bailliu and Helmut Reisen, December 1997.

Working Paper No. 131, Long-run Growth Trends and Convergence Across Indian States, by Rayaprolu Nagaraj, Aristomène Varoudakis and Marie-Ange Véganzonès, January 1998.

Working Paper No. 132, Sustainable and Excessive Current Account Deficits, by Helmut Reisen, February 1998.

Working Paper No. 133, Intellectual Property Rights and Technology Transfer in Developing Country Agriculture: Rhetoric and Reality, by Carliene Brenner, March 1998.

Working Paper No. 134, Exchange-rate Management and Manufactured Exports in Sub-Saharan Africa, by Khalid Sekkat and Aristomène Varoudakis, March 1998.

Working Paper No. 135, *Trade Integration with Europe, Export Diversification and Economic Growth in Egypt,* by Sébastien Dessus and Akiko Suwa-Eisenmann, June 1998.

Working Paper No. 136, Domestic Causes of Currency Crises: Policy Lessons for Crisis Avoidance, by Helmut Reisen, June 1998.

Working Paper No. 137, A Simulation Model of Global Pension Investment, by Landis MacKellar and Helmut Reisen, August 1998.

Working Paper No. 138, Determinants of Customs Fraud and Corruption: Evidence from Two African Countries, by David Stasavage and Cécile Daubrée, August 1998.

Working Paper No. 139, State Infrastructure and Productive Performance in Indian Manufacturing, by Arup Mitra, Aristomène Varoudakis and Marie-Ange Véganzonès, August 1998.

Working Paper No. 140, Rural Industrial Development in Viet Nam and China: A Study in Contrasts, by David O'Connor, September 1998.

Working Paper No. 141, Labour Market Aspects of State Enterprise Reform in China, by Fan Gang, Maria Rosa Lunati and David O'Connor, October 1998.

Working Paper No. 142, Fighting Extreme Poverty in Brazil: The Influence of Citizens' Action on Government Policies, by Fernanda Lopes de Carvalho, November 1998.

Working Paper No. 143, How Bad Governance Impedes Poverty Alleviation in Bangladesh, by Rehman Sobhan, November 1998.

Document de travail No. 144, La libéralisation de l'agriculture tunisienne et l'Union européenne: une vue prospective, par Mohamed Abdelbasset Chemingui et Sébastien Dessus, février 1999.

Working Paper No. 145, *Economic Policy Reform and Growth Prospects in Emerging African Economies*, by Patrick Guillaumont, Sylviane Guillaumont Jeanneney and Aristomène Varoudakis, March 1999.

Working Paper No. 146, Structural Policies for International Competitiveness in Manufacturing: The Case of Cameroon, by Ludvig Söderling, March 1999.

Working Paper No. 147, China's Unfinished Open-Economy Reforms: Liberalisation of Services, by Kiichiro Fukasaku, Yu Ma and Qiumei Yang, April 1999.

Working Paper No. 148, Boom and Bust and Sovereign Ratings, by Helmut Reisen and Julia von Maltzan, June 1999.

Working Paper No. 149, Economic Opening and the Demand for Skills in Developing Countries: A Review of Theory and Evidence, by David O'Connor and Maria Rosa Lunati, June 1999.

Working Paper No. 150, The Role of Capital Accumulation, Adjustment and Structural Change for Economic Take-off: Empirical Evidence from African Growth Episodes, by Jean-Claude Berthélemy and Ludvig Söderling, July 1999.

Working Paper No. 151, Gender, Human Capital and Growth: Evidence from Six Latin American Countries, by Donald J. Robbins, September 1999.

Working Paper No. 152, *The Politics and Economics of Transition to an Open Market Economy in Viet Nam*, by James Riedel and William S. Turley, September 1999.

Working Paper No. 153, The Economics and Politics of Transition to an Open Market Economy: China, by Wing Thye Woo, October 1999.

Working Paper No. 154, Infrastructure Development and Regulatory Reform in Sub-Saharan Africa: The Case of Air Transport, by Andrea E. Goldstein, October 1999.

Working Paper No. 155, The Economics and Politics of Transition to an Open Market Economy: India, by Ashok V. Desai, October 1999.

Working Paper No. 156, Climate Policy Without Tears: CGE-Based Ancillary Benefits Estimates for Chile, by Sébastien Dessus and David O'Connor, November 1999.

Document de travail No. 157, Dépenses d'éducation, qualité de l'éducation et pauvreté : l'exemple de cinq pays d'Afrique francophone, par Katharina Michaelowa, avril 2000.

Document de travail No. 158, Une estimation de la pauvreté en Afrique subsaharienne d'après les données anthropométriques, par Christian Morrisson, Hélène Guilmeau et Charles Linskens, mai 2000.

Working Paper No. 159, Converging European Transitions, by Jorge Braga de Macedo, July 2000.

Working Paper No. 160, Capital Flows and Growth in Developing Countries: Recent Empirical Evidence, by Marcelo Soto, July 2000.

Working Paper No. 161, Global Capital Flows and the Environment in the 21st Century, by David O'Connor, July 2000.

Working Paper No. 162, Financial Crises and International Architecture: A "Eurocentric" Perspective, by Jorge Braga de Macedo, August 2000.

Document de travail No. 163, Résoudre le problème de la dette : de l'initiative PPTE à Cologne, par Anne Joseph, août 2000.

South America for the Chinese: A Trade-Based Analysis

DEV/DOC(2010)6

Working Paper No. 164, E-Commerce for Development: Prospects and Policy Issues, by Andrea Goldstein and David O'Connor, September 2000. Working Paper No. 165, Negative Alchemy? Corruption and Composition of Capital Flows, by Shang-Jin Wei, October 2000. Working Paper No. 166, The HIPC Initiative: True and False Promises, by Daniel Cohen, October 2000. Document de travail No. 167, Les facteurs explicatifs de la malnutrition en Afrique subsaharienne, par Christian Morrisson et Charles Linskens, octobre 2000. Working Paper No. 168, Human Capital and Growth: A Synthesis Report, by Christopher A. Pissarides, November 2000. Working Paper No. 169, Obstacles to Expanding Intra-African Trade, by Roberto Longo and Khalid Sekkat, March 2001. Working Paper No. 170, Regional Integration In West Africa, by Ernest Arveetey, March 2001. Working Paper No. 171, Regional Integration Experience in the Eastern African Region, by Andrea Goldstein and Njuguna S. Ndung'u, March 2001. Working Paper No. 172, Integration and Co-operation in Southern Africa, by Carolyn Jenkins, March 2001. Working Paper No. 173, FDI in Sub-Saharan Africa, by Ludger Odenthal, March 2001 Document de travail No. 174, La réforme des télécommunications en Afrique subsaharienne, par Patrick Plane, mars 2001. Working Paper No. 175, Fighting Corruption in Customs Administration: What Can We Learn from Recent Experiences?, by Irène Hors; April 2001.

Working Paper No. 176, Globalisation and Transformation: Illusions and Reality, by Grzegorz W. Kolodko, May 2001.

Working Paper No. 177, External Solvency, Dollarisation and Investment Grade: Towards a Virtuous Circle?, by Martin Grandes, June 2001. Document de travail No. 178, Congo 1965-1999: Les espoirs déçus du « Brésil africain », par Joseph Maton avec Henri-Bernard Solignac Lecomte, septembre 2001.

Working Paper No. 179, Growth and Human Capital: Good Data, Good Results, by Daniel Cohen and Marcelo Soto, September 2001.

Working Paper No. 180, Corporate Governance and National Development, by Charles P. Oman, October 2001.

Working Paper No. 181, How Globalisation Improves Governance, by Federico Bonaglia, Jorge Braga de Macedo and Maurizio Bussolo, November 2001.

Working Paper No. 182, Clearing the Air in India: The Economics of Climate Policy with Ancillary Benefits, by Maurizio Bussolo and David O'Connor, November 2001.

Working Paper No. 183, Globalisation, Poverty and Inequality in sub-Saharan Africa: A Political Economy Appraisal, by Yvonne M. Tsikata, December 2001.

Working Paper No. 184, Distribution and Growth in Latin America in an Era of Structural Reform: The Impact of Globalisation, by Samuel A. Morley, December 2001.

Working Paper No. 185, Globalisation, Liberalisation, Poverty and Income Inequality in Southeast Asia, by K.S. Jomo, December 2001.

Working Paper No. 186, Globalisation, Growth and Income Inequality: The African Experience, by Steve Kayizzi-Mugerwa, December 2001. Working Paper No. 187, The Social Impact of Globalisation in Southeast Asia, by Mari Pangestu, December 2001.

Working Paper No. 188, Where Does Inequality Come From? Ideas and Implications for Latin America, by James A. Robinson, December 2001.

Working Paper No. 189, Policies and Institutions for E-Commerce Readiness: What Can Developing Countries Learn from OECD Experience?, by Paulo Bastos Tigre and David O'Connor, April 2002.

Document de travail No. 190, La réforme du secteur financier en Afrique, par Anne Joseph, juillet 2002.

Working Paper No. 191, Virtuous Circles? Human Capital Formation, Economic Development and the Multinational Enterprise, by Ethan B. Kapstein, August 2002.

Working Paper No. 192, Skill Upgrading in Developing Countries: Has Inward Foreign Direct Investment Played a Role?, by Matthew J. Slaughter, August 2002.

Working Paper No. 193, Government Policies for Inward Foreign Direct Investment in Developing Countries: Implications for Human Capital Formation and Income Inequality, by Dirk Willem te Velde, August 2002.

Working Paper No. 194, Foreign Direct Investment and Intellectual Capital Formation in Southeast Asia, by Bryan K. Ritchie, August 2002. Working Paper No. 195, FDI and Human Capital: A Research Agenda, by Magnus Blomström and Ari Kokko, August 2002.

Working Paper No. 196, Knowledge Diffusion from Multinational Enterprises: The Role of Domestic and Foreign Knowledge-Enhancing Activities, by Yasuyuki Todo and Koji Miyamoto, August 2002.

Working Paper No. 197, Why Are Some Countries So Poor? Another Look at the Evidence and a Message of Hope, by Daniel Cohen and Marcelo Soto, October 2002.

Working Paper No. 198, Choice of an Exchange-Rate Arrangement, Institutional Setting and Inflation: Empirical Evidence from Latin America, by Andreas Freytag, October 2002.

Working Paper No. 199, Will Basel II Affect International Capital Flows to Emerging Markets?, by Beatrice Weder and Michael Wedow, October 2002.

Working Paper No. 200, Convergence and Divergence of Sovereign Bond Spreads: Lessons from Latin America, by Martin Grandes, October 2002.

Working Paper No. 201, Prospects for Emerging-Market Flows amid Investor Concerns about Corporate Governance, by Helmut Reisen, November 2002.

OECD Development Centre Working Paper No. 289

Working Paper No. 202, Rediscovering Education in Growth Regressions, by Marcelo Soto, November 2002.

Working Paper No. 203, Incentive Bidding for Mobile Investment: Economic Consequences and Potential Responses, by Andrew Charlton, January 2003.

Working Paper No. 204, Health Insurance for the Poor? Determinants of participation Community-Based Health Insurance Schemes in Rural Senegal, by Johannes Jütting, January 2003.

Working Paper No. 205, China's Software Industry and its Implications for India, by Ted Tschang, February 2003.

Working Paper No. 206, Agricultural and Human Health Impacts of Climate Policy in China: A General Equilibrium Analysis with Special Reference to Guangdong, by David O'Connor, Fan Zhai, Kristin Aunan, Terje Berntsen and Haakon Vennemo, March 2003.

Working Paper No. 207, India's Information Technology Sector: What Contribution to Broader Economic Development?, by Nirvikar Singh, March 2003.

Working Paper No. 208, Public Procurement: Lessons from Kenya, Tanzania and Uganda, by Walter Odhiambo and Paul Kamau, March 2003.

Working Paper No. 209, Export Diversification in Low-Income Countries: An International Challenge after Doha, by Federico Bonaglia and Kiichiro Fukasaku, June 2003.

Working Paper No. 210, Institutions and Development: A Critical Review, by Johannes Jütting, July 2003.

Working Paper No. 211, Human Capital Formation and Foreign Direct Investment in Developing Countries, by Koji Miyamoto, July 2003.

Working Paper No. 212, Central Asia since 1991: The Experience of the New Independent States, by Richard Pomfret, July 2003.

Working Paper No. 213, A Multi-Region Social Accounting Matrix (1995) and Regional Environmental General Equilibrium Model for India (REGEMI), by Maurizio Bussolo, Mohamed Chemingui and David O'Connor, November 2003.

Working Paper No. 214, Ratings Since the Asian Crisis, by Helmut Reisen, November 2003.

Working Paper No. 215, Development Redux: Reflections for a New Paradigm, by Jorge Braga de Macedo, November 2003.

Working Paper No. 216, The Political Economy of Regulatory Reform: Telecoms in the Southern Mediterranean, by Andrea Goldstein, November 2003.

Working Paper No. 217, *The Impact of Education on Fertility and Child Mortality: Do Fathers Really Matter Less than Mothers?*, by Lucia Breierova and Esther Duflo, November 2003.

Working Paper No. 218, Float in Order to Fix? Lessons from Emerging Markets for EU Accession Countries, by Jorge Braga de Macedo and Helmut Reisen, November 2003.

Working Paper No. 219, *Globalisation in Developing Countries: The Role of Transaction Costs in Explaining Economic Performance in India,* by Maurizio Bussolo and John Whalley, November 2003.

Working Paper No. 220, Poverty Reduction Strategies in a Budget-Constrained Economy: The Case of Ghana, by Maurizio Bussolo and Jeffery I. Round, November 2003.

Working Paper No. 221, Public-Private Partnerships in Development: Three Applications in Timor Leste, by José Braz, November 2003.

Working Paper No. 222, Public Opinion Research, Global Education and Development Co-operation Reform: In Search of a Virtuous Circle, by Ida Mc Donnell, Henri-Bernard Solignac Lecomte and Liam Wegimont, November 2003.

Working Paper No. 223, Building Capacity to Trade: What Are the Priorities?, by Henry-Bernard Solignac Lecomte, November 2003.

Working Paper No. 224, Of Flying Geeks and O-Rings: Locating Software and IT Services in India's Economic Development, by David O'Connor, November 2003.

Document de travail No. 225, Cap Vert: Gouvernance et Développement, par Jaime Lourenço and Colm Foy, novembre 2003.

Working Paper No. 226, Globalisation and Poverty Changes in Colombia, by Maurizio Bussolo and Jann Lay, November 2003.

Working Paper No. 227, The Composite Indicator of Economic Activity in Mozambique (ICAE): Filling in the Knowledge Gaps to Enhance Public-Private Partnership (PPP), by Roberto J. Tibana, November 2003.

Working Paper No. 228, Economic-Reconstruction in Post-Conflict Transitions: Lessons for the Democratic Republic of Congo (DRC), by Graciana del Castillo, November 2003.

Working Paper No. 229, Providing Low-Cost Information Technology Access to Rural Communities In Developing Countries: What Works? What Pays? by Georg Caspary and David O'Connor, November 2003.

Working Paper No. 230, *The Currency Premium and Local-Currency Denominated Debt Costs in South Africa*, by Martin Grandes, Marcel Peter and Nicolas Pinaud, December 2003.

Working Paper No. 231, Macroeconomic Convergence in Southern Africa: The Rand Zone Experience, by Martin Grandes, December 2003.

Working Paper No. 232, Financing Global and Regional Public Goods through ODA: Analysis and Evidence from the OECD Creditor Reporting System, by Helmut Reisen, Marcelo Soto and Thomas Weithöner, January 2004.

Working Paper No. 233, Land, Violent Conflict and Development, by Nicolas Pons-Vignon and Henri-Bernard Solignac Lecomte, February 2004.

Working Paper No. 234, The Impact of Social Institutions on the Economic Role of Women in Developing Countries, by Christian Morrisson and Johannes Jütting, May 2004.

Document de travail No. 235, La condition desfemmes en Inde, Kenya, Soudan et Tunisie, par Christian Morrisson, août 2004.

Working Paper No. 236, Decentralisation and Poverty in Developing Countries: Exploring the Impact, by Johannes Jütting, Céline Kauffmann, Ida Mc Donnell, Holger Osterrieder, Nicolas Pinaud and Lucia Wegner, August 2004.

Working Paper No. 237, Natural Disasters and Adaptive Capacity, by Jeff Dayton-Johnson, August 2004.

South America for the Chinese: A Trade-Based Analysis

DEV/DOC(2010)6

Working Paper No. 238, *Public Opinion Polling and the Millennium Development Goals*, by Jude Fransman, Alphonse L. MacDonnald, Ida Mc Donnell and Nicolas Pons-Vignon, October 2004.

Working Paper No. 239, Overcoming Barriers to Competitiveness, by Orsetta Causa and Daniel Cohen, December 2004.

Working Paper No. 240, *Extending Insurance? Funeral Associations in Ethiopia and Tanzania*, by Stefan Dercon, Tessa Bold, Joachim De Weerdt and Alula Pankhurst, December 2004.

Working Paper No. 241, Macroeconomic Policies: New Issues of Interdependence, by Helmut Reisen, Martin Grandes and Nicolas Pinaud, January 2005.

Working Paper No. 242, Institutional Change and its Impact on the Poor and Excluded: The Indian Decentralisation Experience, by D. Narayana, January 2005.

Working Paper No. 243, Impact of Changes in Social Institutions on Income Inequality in China, by Hiroko Uchimura, May 2005.

Working Paper No. 244, Priorities in Global Assistance for Health, AIDS and Population (HAP), by Landis MacKellar, June 2005.

Working Paper No. 245, Trade and Structural Adjustment Policies in Selected Developing Countries, by Jens Andersson, Federico Bonaglia, Kiichiro Fukasaku and Caroline Lesser, July 2005.

Working Paper No. 246, Economic Growth and Poverty Reduction: Measurement and Policy Issues, by Stephan Klasen, (September 2005).

Working Paper No. 247, Measuring Gender (In)Equality: Introducing the Gender, Institutions and Development Data Base (GID),

by Johannes P. Jütting, Christian Morrisson, Jeff Dayton-Johnson and Denis Drechsler (March 2006).

Working Paper No. 248, Institutional Bottlenecks for Agricultural Development: A Stock-Taking Exercise Based on Evidence from Sub-Saharan Africa by Juan R. de Laiglesia, March 2006.

Working Paper No. 249, Migration Policy and its Interactions with Aid, Trade and Foreign Direct Investment Policies: A Background Paper, by Theodora Xenogiani, June 2006.

Working Paper No. 250, *Effects of Migration on Sending Countries: What Do We Know?* by Louka T. Katseli, Robert E.B. Lucas and Theodora Xenogiani, June 2006.

Document de travail No. 251, L'aide au développement et les autres flux nord-sud : complémentarité ou substitution ?, par Denis Cogneau et Sylvie Lambert, juin 2006.

Working Paper No. 252, Angel or Devil? China's Trade Impact on Latin American Emerging Markets, by Jorge Blázquez-Lidoy, Javier Rodríguez and Javier Santiso, June 2006.

Working Paper No. 253, Policy Coherence for Development: A Background Paper on Foreign Direct Investment, by Thierry Mayer, July 2006. Working Paper No. 254, The Coherence of Trade Flows and Trade Policies with Aid and Investment Flows, by Akiko Suwa-Eisenmann and Thierry Verdier, August 2006.

Document de travail No. 255, Structures familiales, transferts et épargne : examen, par Christian Morrisson, août 2006.

Working Paper No. 256, Ulysses, the Sirens and the Art of Navigation: Political and Technical Rationality in Latin America, by Javier Santiso and Laurence Whitehead, September 2006.

Working Paper No. 257, Developing Country Multinationals: South-South Investment Comes of Age, by Dilek Aykut and Andrea Goldstein, November 2006.

Working Paper No. 258, The Usual Suspects: A Primer on Investment Banks' Recommendations and Emerging Markets, by Sebastián Nieto-Parra and Javier Santiso, January 2007.

Working Paper No. 259, Banking on Democracy: The Political Economy of International Private Bank Lending in Emerging Markets, by Javier Rodríguez and Javier Santiso, March 2007.

Working Paper No. 260, New Strategies for Emerging Domestic Sovereign Bond Markets, by Hans Blommestein and Javier Santiso, April 2007.

Working Paper No. 261, Privatisation in the MEDA region. Where do we stand?, by Céline Kauffmann and Lucia Wegner, July 2007.

Working Paper No. 262, Strengthening Productive Capacities in Emerging Economies through Internationalisation: Evidence from the Appliance Industry, by Federico Bonaglia and Andrea Goldstein, July 2007.

Working Paper No. 263, Banking on Development: Private Banks and Aid Donors in Developing Countries, by Javier Rodríguez and Javier Santiso, November 2007.

Working Paper No. 264, Fiscal Decentralisation, Chinese Style: Good for Health Outcomes?, by Hiroko Uchimura and Johannes Jütting, November 2007.

Working Paper No. 265, Private Sector Participation and Regulatory Reform in Water supply: the Southern Mediterranean Experience, by Edouard Pérard, January 2008.

Working Paper No. 266, Informal Employment Re-loaded, by Johannes Jütting, Jante Parlevliet and Theodora Xenogiani, January 2008.

Working Paper No. 267, Household Structures and Savings: Evidence from Household Surveys, by Juan R. de Laiglesia and Christian Morrisson, January 2008.

Working Paper No. 268, Prudent versus Imprudent Lending to Africa: From Debt Relief to Emerging Lenders, by Helmut Reisen and Sokhna Ndoye, February 2008.

Working Paper No. 269, Lending to the Poorest Countries: A New Counter-Cyclical Debt Instrument, by Daniel Cohen, Hélène Djoufelkit-Cottenet, Pierre Jacquet and Cécile Valadier, April 2008.

Working Paper No.270, *The Macro Management of Commodity Booms: Africa and Latin America's Response to Asian Demand*, by Rolando Avendaño, Helmut Reisen and Javier Santiso, August 2008.

OECD Development Centre Working Paper No. 289

DEV/DOC(2010)6

Working Paper No. 271, Report on Informal Employment in Romania, by Jante Parlevliet and Theodora Xenogiani, July 2008.

Working Paper No. 272, Wall Street and Elections in Latin American Emerging Democracies, by Sebastián Nieto-Parra and Javier Santiso, October 2008.

Working Paper No. 273, Aid Volatility and Macro Risks in LICs, by Eduardo Borensztein, Julia Cage, Daniel Cohen and Cécile Valadier, November 2008.

Working Paper No. 274, Who Saw Sovereign Debt Crises Coming?, by Sebastián Nieto-Parra, November 2008.

Working Paper No. 275, Development Aid and Portfolio Funds: Trends, Volatility and Fragmentation, by Emmanuel Frot and Javier Santiso, December 2008.

Working Paper No. 276, Extracting the Maximum from EITI, by Dilan Ölcer, February 2009.

Working Paper No. 277, Taking Stock of the Credit Crunch: Implications for Development Finance and Global Governance, by Andrew Mold, Sebastian Paulo and Annalisa Prizzon, March 2009.

Working Paper No. 278, Are All Migrants Really Worse Off in Urban Labour Markets? New Empirical Evidence from China, by Jason Gagnon, Theodora Xenogiani and Chunbing Xing, June 2009.

Working Paper No. 279, Herding in Aid Allocation, by Emmanuel Frot and Javier Santiso, June 2009.

Working Paper No. 280, Coherence of Development Policies: Ecuador's Economic Ties with Spain and their Development Impact, by Iliana Olivié, July 2009.

Working Paper No. 281, *Revisiting Political Budget Cycles in Latin America*, by Sebastián Nieto-Parra and Javier Santiso, August 2009. Working Paper No. 282, *Are Workers' Remittances Relevant for Credit Rating Agencies?*, by Rolando Avendaño, Norbert Gaillard and Sebastián Nieto-Parra, October 2009.

Working Paper No. 283, Are SWF Investments Politically Biased? A Comparison with Mutual Funds, by Rolando Avendaño and Ja vier Santiso, December 2009.

Working Paper No. 284, Crushed Aid: Fragmentation in Sectoral Aid, by Emmanuel Frot and Javier Santiso, January 2010.

Working Paper No. 285, The Emerging Middle Class in Developing Countries, by Homi Kharas, January 2010.

Working Paper No. 286, Does Trade Stimulate Innovation? Evidence from Firm-Product Data, by Ana Margarida Fernandes and Caroline Paunov, January 2010.

Working Paper No. 287, Why Do So Many Women End Up in Bad Jobs? A Cross-Country Assessment, by Johannes Jütting, Angela Luci and Christian Morrisson, January 2010.

Working Paper No. 288, Innovation, Productivity and Economic Development in Latin America and the Caribbean by Christian Daude, February 2010.