5.2. New doctoral graduates

Doctoral graduates have attained the highest education level and are key players in research and innovation. They have been specifically trained to conduct research. They contribute to the diffusion of knowledge in society.

In 2006, OECD universities awarded 200 000 doctorates to 1.3% of the population at the typical age of graduation. Over 3% of the population at the relevant age obtained a doctorate in Portugal and Switzerland and over 2% in Germany, Sweden, the United Kingdom and Finland. In many OECD countries doctoral degrees have multiplied faster than other university degrees. Since 2000 the number of OECD-area doctorates has increased by 5% a year and the number of first-stage university degrees has grown by 4.6%.

Doctoral programmes have also progressed in emerging countries. In 2006, Brazil, the Russian Federation, India and China combined trained half as many doctoral graduates as OECD countries, taken together. Although graduation rates are lower outside the OECD area, Brazil and the Russian Federation deliver more doctorates per age cohort than the OECD average.

Some countries emphasise doctoral education. In Germany, Portugal, Switzerland and the United Kingdom, graduation rates at doctoral level are high relative to the OECD average while rates at first-stage university level are below the OECD average.

Most doctorates are in science and engineering (S&E), followed by the social sciences. Despite the declining share of S&E doctorates, 40% of OECD doctoral students graduate in scientific fields and more than 50% in Greece, France, Ireland and Sweden. There are proportionally twice as many S&E graduates at doctoral level than at the first-stage university level. The S&E orientation of doctoral programmes is even more pronounced in emerging countries.

More doctorates are awarded in science than in engineering; the opposite holds for the first-stage university level. France and Israel trained almost five scientists for one engineer, Spain and New Zealand four for one, and Germany and Switzerland nearly three for one. However, in Korea doctoral programmes produced twice as many engineers as scientists.

In 2006 EU universities awarded over 99 000 doctorate degrees and half of the total OECD output. The United States and Germany awarded 56 000 (28%) and 25 000 (13%), respectively. The EU's role in doctoral education is even stronger in S&E disciplines. France, Poland and

the United Kingdom had a much higher share of graduates in scientific areas than in other disciplines.

Women are under-represented in advanced research programmes. They are often more present than men at earlier educational levels but fewer pursue doctoral studies. Female participation is weakest in Korea (27.4%), Greece (35.5%) and the Czech Republic (35.7%). In S&E programmes women accounted for just 32% of the OECD total.

Advanced research programmes

Doctoral graduates have attained the second stage of university education and obtain a degree at ISCED level 6. They have successfully completed an advanced research programme and gained an advanced research qualification, *e.g.* Ph.D. They are qualified for faculty posts in institutions offering ISCED 5A programmes. In most countries the theoretical duration of a doctoral programme is three years full-time, although actual enrolment times are typically longer. The completion of an advanced research programme requires the submission of a thesis or dissertation of publishable quality which is the product of original research and represents a significant contribution to knowledge.

Sources

OECD, Education Database, 2009 UNESCO, Institute for Statistics, 2009

Going further

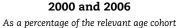
OECD (2008), Education at a Glance 2008: OECD Indicators, OECD, Paris, www.oecd.org/edu/eag2008.

Figure notes

Instead of 2000: Iceland, 2001; the Netherlands, 2002; and the United States, 2003.

5.2. New doctoral graduates

Science and engineering degrees at doctoral level, 2006



Portugal

Germany

Sweden

Finland

Austria

EU19

OECD

Ireland

Israel

Norway

Belgium

France (2005)

Czech Republic

Italy (2005)

New Zealand

Canada (2005)

South Africa (2004)

Denmark

Korea

Spain

Japan

Poland

Greece

Hungary

Iceland

Turkey

Mexico

Chile

0 0.5

China (2004)

India (2003)

Australia

Netherlands

Brazil (2005)

United States

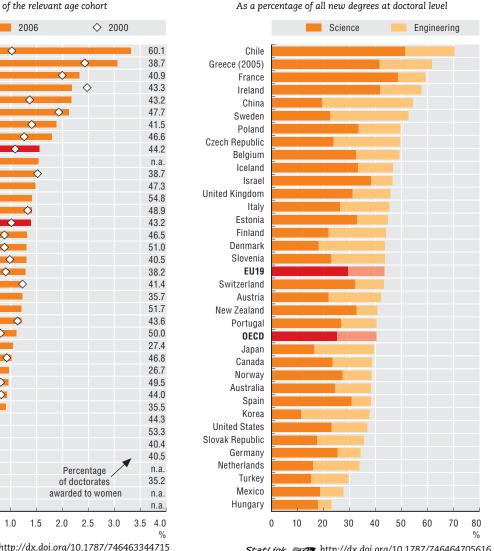
Slovak Republic

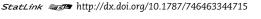
Switzerland

United Kingdom

Russian Federation

Graduation rates at doctoral level,

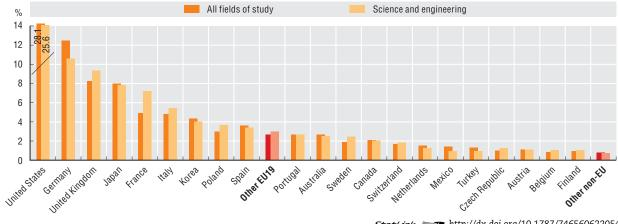






New OECD graduates at doctoral level by main country of graduation, 2006

As a percentage of total OECD new graduates at doctoral level



StatLink and http://dx.doi.org/10.1787/746560622054



From: OECD Science, Technology and Industry Scoreboard 2009

Access the complete publication at: https://doi.org/10.1787/sti_scoreboard-2009-en

Please cite this chapter as:

OECD (2009), "New doctoral graduates", in OECD Science, Technology and Industry Scoreboard 2009, OECD Publishing, Paris.

DOI: https://doi.org/10.1787/sti scoreboard-2009-56-en

This work is published under the responsibility of the Secretary-General of the OECD. The opinions expressed and arguments employed herein do not necessarily reflect the official views of OECD member countries.

This document and any map included herein are without prejudice to the status of or sovereignty over any territory, to the delimitation of international frontiers and boundaries and to the name of any territory, city or area.

You can copy, download or print OECD content for your own use, and you can include excerpts from OECD publications, databases and multimedia products in your own documents, presentations, blogs, websites and teaching materials, provided that suitable acknowledgment of OECD as source and copyright owner is given. All requests for public or commercial use and translation rights should be submitted to rights@oecd.org. Requests for permission to photocopy portions of this material for public or commercial use shall be addressed directly to the Copyright Clearance Center (CCC) at info@copyright.com or the Centre français d'exploitation du droit de copie (CFC) at contact@cfcopies.com.

